

Data Sheet B7715





B7715

Low-Loss Filter for Mobile Communication

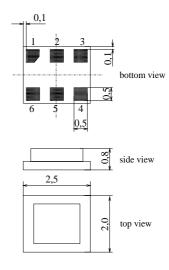
897,5 MHz

Data Sheet



Features

- Low-loss RF filter for mobile telephone EGSM systems, transmit path
- Low amplitude ripple
- Usable passband 35 MHz
- Balanced to unbalanced operation
- \blacksquare Impedance transformation from 200 Ω to 50 Ω
- Ceramic package for Surface Mounted Technology (SMT)



Chip sized SAW package DCS6I

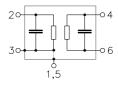
Terminals

■ Ni, gold-plated

Dimensions in mm, approx. weight 0,014g

Pin configuration

2	Output, unbalanced
4, 6	Balanced inputs
1, 3, 5	To be grounded
1, 5	Case ground



Туре	Ordering code	Marking and Package according to	Packing according to
B7715	B39901-B7715-C610	C61157-A7-A76	F61074-V8153-Z000

Electrostatic Sensitive Device (ESD)

Maximum ratings

Operable temperature range	T	- 10 / + 80	°C	
Storage temperature range	$T_{ m stg}$	- 40 / + 85	°C	
DC voltage	$V_{\rm DC}$	5	V	
ESD voltage	V_{ESD}	50	V	
Input power max.				> 2000 hrs at 85°C peak power of GSM signal,
880 915 MHz	P_{IN}	14	dBm	duty cycle 2 : 8
		12	dBm	duty cycle 4:8,
elsewhere		0	dBm	continuous wave



B7715

Low-Loss Filter for Mobile Communication

897,5 MHz

Data Sheet

Characteristics

Operating temperature range: $T = 25 \pm 2^{\circ} C$

 $Z_{\rm S} = 200~\Omega~$ including matching network $Z_{\rm L} = 50~\Omega~$ Terminating source impedance:

Terminating load impedance:

			min.	typ.	max.	
Center frequency		$f_{\mathbb{C}}$	_	897,5	_	MHz
Maximum insertion attenuation		α_{max}				
880,0 91	5,0 MHz		_	2,6	3,0	dB
Amplitude ripple (p-p)		Δα				
880,0 91	5,0 MHz		_	1,1	1,5	dB
Balanced input VSWR						
880,0 91	5,0 MHz			1,7	2,0	
Unbalanced output VSWR						
880,0 91	5,0 MHz			1,8	2,2	
Diff. to common mode suppression		S_{sc12}				
880,0 91	5,0 MHz		20	23	_	dB
Input phase balance $(\phi(S_{31})-\phi(S_{21})+$	180°)					
880,0 91	5,0 MHz		-10	_	+10	degree
Input amplitude balance (S_{31}/S_{21})						
880,0 91	5,0 MHz		-1,0	_	1,0	dB
Attenuation		α				
0,0 85	0,0 MHz		45	58	_	dB
850,0 87	1,0 MHz		12	21	_	dB
935,0 96	60,0 MHz		20	34	_	dB
960,0185			35	42	_	dB
1850,0366			35	40	_	dB
3660,0600	0,0 MHz		15	26	_	dB

Test matching network



 $L_p = 56 \text{ nH}$



B7715

Low-Loss Filter for Mobile Communication

897,5 MHz

Data Sheet

Characteristics

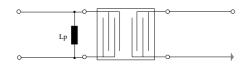
 $T = -10 \text{ to } 80 \,^{\circ}\text{C}$ Operating temperature range:

 $Z_{\rm S} = 200~\Omega$ including matching network $Z_{\rm L} = 50~\Omega$ Terminating source impedance:

Terminating load impedance:

				min.	typ.	max.	
Center frequency			$f_{\mathbb{C}}$	_	897,5	_	MHz
Maximum insertion attenuation	on		α_{max}				
	915,0	MHz	max	_	2,7	3,2	dB
Amplitude ripple (p-p)			Δα				
	915,0	MHz		_	1,2	1,8	dB
Balanced input VSWR							
880,0	915,0	MHz			1,7	2,0	
Unbalanced output VSWR							
880,0	915,0	MHz			1,8	2,2	
Diff. to common mode suppre			S _{sc12}				
880,0	915,0	MHz		20	23	_	dB
Input phase balance $(\phi(S_{31})-\phi(S_{21})+180^{\circ})$							
880,0	915,0	MHz		-10	_	+10	degree
Input amplitude balance ($ S_{31}/S_{21} $)							
880,0	915,0	MHz		-1,0	_	1,0	dB
Attenuation			α				
	850,0	MHz		45	58	_	dB
	871,0	MHz		12	21	_	dB
	960,0	MHz		20	34	_	dB
	1850,0	MHz		35	42	_	dB
•	3660,0	MHz		35	40	_	dB
3660,0	6000,0	MHz		15	26	_	dB

Test matching network



L_p = 56 nH



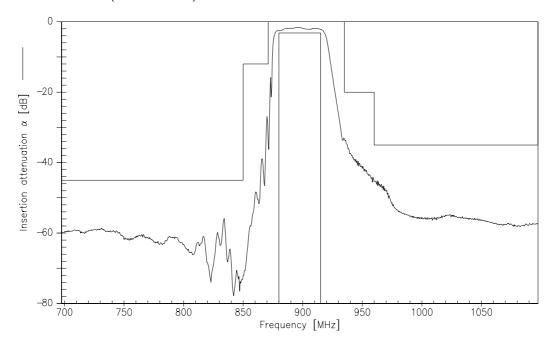
SAW Components B7715

Low-Loss Filter for Mobile Communication 897,5 MHz

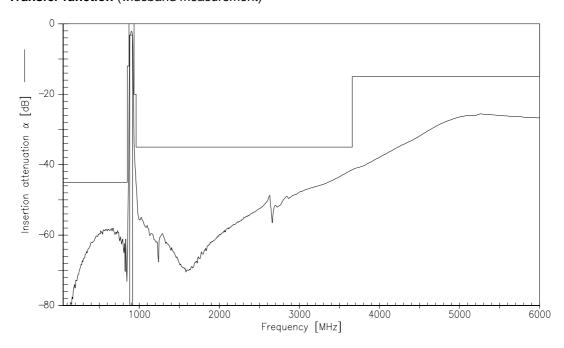
Data Sheet



Transfer function (measurement)



Transfer function (wideband measurement)





B7715

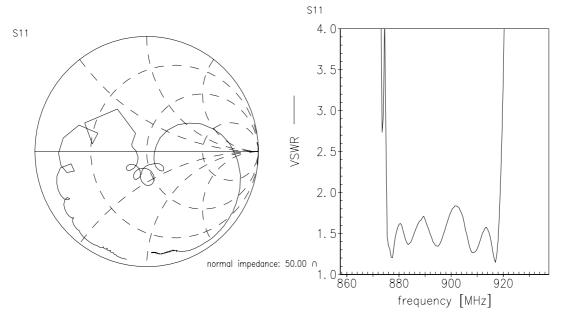
Low-Loss Filter for Mobile Communication

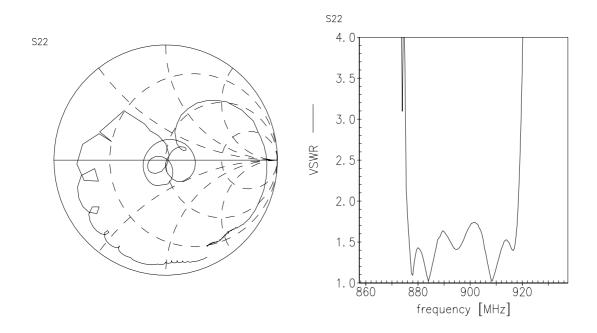
897,5 MHz

Data Sheet



Matching (measurement including calculated matching network; S11 is unbalanced output)







Low-Loss Filter for Mobile Communication

897,5 MHz

Data Sheet



Published by EPCOS AG Corporate Communications, P.O. Box 80 17 09, 81617 Munich, GERMANY ++49 89 636 09, FAX (0 89) 636-2 26 89

© EPCOS AG 2002. Reproduction, publication and dissemination of this brochure and the information contained therein without EPCOS' prior express consent is prohibited.

Purchase orders are subject to the General Conditions for the Supply of Products and Services of the Electrical and Electronics Industry recommended by the ZVEI (German Electrical and Electronic Manufacturers' Association), unless otherwise agreed.

This brochure replaces the previous edition.

For questions on technology, prices and delivery please contact the Sales Offices of EPCOS AG or the international Representatives.

Due to technical requirements components may contain dangerous substances. For information on the type in question please also contact one of our Sales Offices.