



Hall Effect Current Sensor S29S1T0D24ZJ

Features:

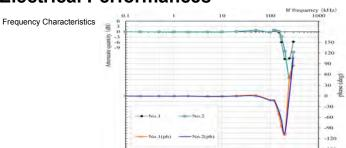
- Closed Loop type
- Current or voltage output
- Conversion ratio K = 1:5000
- Panel mounting with JST: BH3P-VH-1.
- Large aperture
- Insulated plastic case according to UL94V0

Advantages:

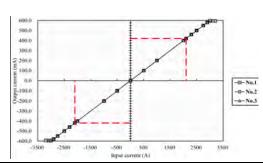
- Excellent accuracy and linearity
- Very low temperature drift
- No insertion loss
- High Immunity to external interferences
- Optimised response time
- Wide supply voltage range

Specifications	OL	94 0 0	$T_A=25$ °C, $V_{CC}=\pm24V$		
Parameters	Symbol	S29S1T0D24ZJ			
Rated Current	I _f	1000A			
Maximum Current	I _{fmax}	± 2100A (see below)			
If = ± A _{DC} Measuring resistance @ 85°C	R _M	±15V	70°C	1000A : $0\Omega \sim 21\Omega$ 1200A : $0\Omega \sim 9\Omega$ 1300A : $0\Omega \sim 5\Omega$	
			85°C	1000A : $0\Omega \sim 18\Omega$ 1200A : $0\Omega \sim 7\Omega$	
		±24V	70°C	1000A : $0\Omega \sim 60.5\Omega$ 1800A : $0\Omega \sim 14\Omega$ 2100A : $0\Omega \sim 4\Omega$	
			85°C	1000A : $10\Omega \sim 58.5\Omega$ 1800A : $10\Omega \sim 12\Omega$	
Conversion Ratio	K	1 : 5000			
Output Current	I _{OUT}	± 200mA			
Offset Current	I _{OE}	$\leq \pm 0.4 \text{mA} @ I_f = 0 \text{A}^1$			
Output Current Accuracy	Х	I _{OUT} ± 0.4% (without Iof)			
Output Linearity	ε _L	≤ ± 0.1% @ I _f			
Supply Voltage	V _{cc}	± 15V ~ ± 24V (±5%)			
Consumption Current	Icc	± 35mA (Output Current is not included)			
Response Time ²	t _r	< 1.0µs @ di/dt = 100A / µs			
Output Temperature Characteristic	TCI _{OUT}	< ± 0.01 % / °C @ I _f (without TCIoE)			
Offset Temperature Characteristic	TCI _{OE}	≤± 0.8mA max @ I _f = 0A			
Hysteresis allowance	l _{он}	\leq 0.2mA (0A \Leftrightarrow 3 x I_f)			
Insulation Withstanding	V _d	AC 4000V, for 1minute (sensing current 0.5mA), inside of aperture ⇔ terminals			
Insulation Resistance	R _{IS}	> 500MΩ (@ DC 500V) inside of aperture ⇔ terminals			
Frequency Bandwidth	f	DC 100 kHz			
Secondary Coil Resistance	Rs	48Ω @ $T_A = 70$ °C 50Ω @ $T_A = 85$ °C			
Operating Temperature	T _A	− 40°C ~ +85°C			
Storage Temperature	Ts	− 40°C ~ +90°C			
4		2		1 16 11 1 1000/ 6 1 16 11 1	

Offset current value is after removal of core hysteresis — ² Time between 90% input current full scale and 90% of sensor output full scale **Electrical Performances**



Saturation Characteristics







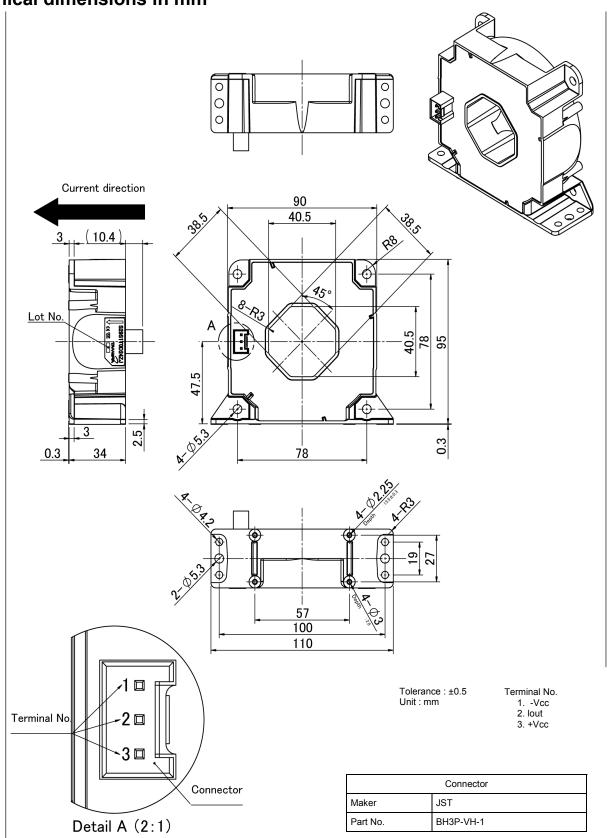






Hall Effect Current Sensor S29S1T0D24ZJ

Mechanical dimensions in mm



Plating of terminal : Sn

Weight: 560g

*Unless specified, tolerance shall be $\pm 0.5 \text{mm}$







