SMT POWER INDUCTORS

Power Beads - PA4060.XXXHL







Current Rating: Over 90Apk

Inductance Range: 115nH to 300nH

Height: 7.5mm Max

Footprint: 10.4mm x 8.0mm Max

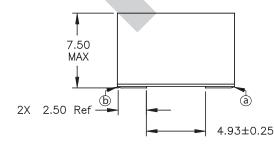
Halogen Free

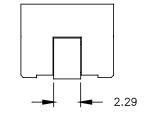
Electrical Specifications @ 25°C — Operating Temperature -40°C to +130°C ⁷										
Part Number	Inductance ¹ @ 0A DC (nH +/- 15%)	Inductance @Irated (nH TYP)	Irated ² (ADC)	DCR ³ (mΩ nominal)	Saturation Current ⁴ (A TYP)			Heating Current (A TYP)		
Number					25°C	100°C	125°C	(ATTP)		
PA4060.121HL	115	115	41	0.29 +/- 5%	94	91	79	41		
PA4060.151HL	150	150	41		76	63	59.5			
PA4060.171HL	175	175	41		67	53	48.5			
PA4060.231HL	238	220	38.5		48	38.5	36			
PA4060.271HL	270	250	32.5		41	32.5	30.5			
PA4060.301HL	305	290	27		35	27	26			

NOTES:

- Inductance measured at 100kHz, 100mVrms.
- The rated current as listed is either the saturation current at 100°C or the heating current depending on which value is lower.
- 3. The nominal DCR is measured from point (a) to point (b), as shown below on the mechanical drawing.
- 4. The saturation current is the typical current which causes the inductance to drop by 20% at the stated ambient temperatures (25°C, 100°C and 125°C). This current is determined by placing the component in the specified ambient environment and applying a short duration pulse current (to eliminate self-heating effects) to the component.
- 5. The heating current is the DC current which causes the part temperature to increase by approximately 40°C.
- 6. In high volt*time applications, additional heating in the component can occur due to core losses in the inductor which may neccessitate derating the current in order to limit the temperature rise of the component. To determine the approximate total losses (or temperature rise) for a given application, the coreloss and temperature rise curves can be used.
- 7. Optional Tape & Reel packaging can be ordered by adding a "T" suffix to the part number (i.e. PA4060.151HL becomes PA4060.151HLT). Pulse complies to industry standard tape and reel specification EIA481. The tape and reel for this product has a width (W=24mm), pitch (Po=12.0mm) and depth (Ko=8.4mm).
- 8. The temperature of the component (ambient plus temperature rise) must be within the stated operating temperature range.

PA4060.XXXHL PA4060.XXXHL 10.40 MAX PA4060 XXXXNL D/C CTRY SUGGESTED LAND PATTERN





Weight 2.4 grams
Tape & Reel 450/reel

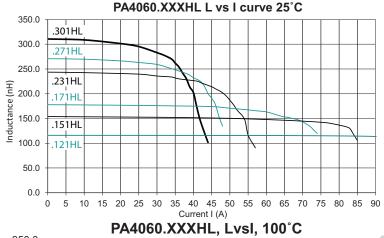
Dimensions: mm

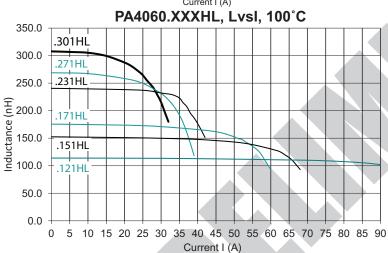
Unless otherwise specified, all tolerances are ± 0,25

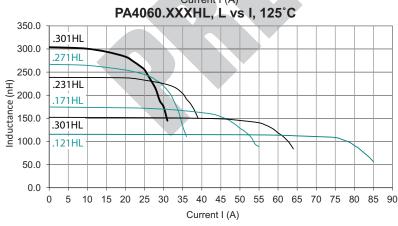
SMT POWER INDUCTORS

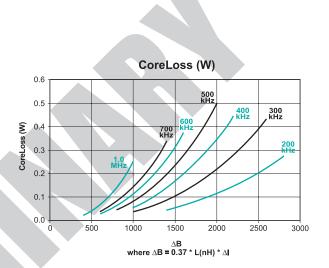
Power Beads - PA4060.XXXHL

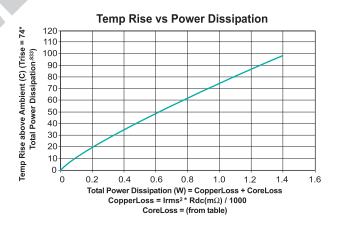












Pulse Worldwide	Pulse Europe Einsteinstrasse 1 D-71083 Herrenberg	Pulse China Headquarters	Pulse North China	Pulse South Asia	Pulse North Asia
Headquarters		B402, Shenzhen Academy of	Room 2704/2705	135 Joo Seng Road	3F, No. 198
12220 World Trade Drive		Aerospace Technology Bldg.	Super Ocean Finance Ctr.	#03-02	Zhongyuan Road
San Diego, CA 92128	Germany	10th Kejinan Road	2067 Yan An Road West	PM Industrial Bldg.	Zhongli City
U.S.A.		High-Tech Zone	Shanghai 200336	Singapore 368363	Taoyuan County 320
0.5.11.		Nanshan District Shenzen, PR China 518057	China	Singapore 300303	Taiwan R. O. C. Tel: 886 3 4356768
Tel: 858 674 8100	Tel: 49 7032 7806 0	Tel: 86 755 33966678	Tel: 86 21 62787060	Tel: 65 6287 8998	Fax: 886 3 4356823 (Pulse)
Fax: 858 674 8262	Fax: 49 7032 7806 135	Fax: 86 755 33966700	Fax: 86 2162786973	Fax: 65 6287 8998	Fax: 886 3 4356820 (FRE)

Performance warranty of products offered on this data sheet is limited to the parameters specified. Data is subject to change without notice. Other brand and product names mentioned herein may be trademarks or registered trademarks of their respective owners. © Copyright, 2014. Pulse Electronics, Inc. All rights reserved.