# LED Driver

# Outdoor 25W Driver SL-LA7012502US



# **Constant Current LED Driver**

# Features& Benefits

٠	Output Current Range:	700mA Fixed
٠	Output Voltage Range:	18 ~ 36Vdc
٠	Output Power Range:	Max 25 W
•	Dimming Control:	0-10 V
•	Input Voltage:	120 ~ 277 Vac, 50/60 Hz
٠	Safety:	UL / cUL(UL 8750, UL Class 2)
٠	EMI:	FCC Part 15 Class B
٠	Protections:	Short Circuit, Over Voltage Protection
٠	t <sub>a</sub> Range:	-40 ~ +70 °C
٠	Expected lifetime:	50,000 hours at tc < 75 °C
٠	Environmental Compliance:	RoHS
٠	Long lasting & high reliability	
	Matal housing	

• Metal housing

# **Applications**

• Outdoor lighting





# **Table of Contents**

1.	Characteristics	 3
2.	Typical Characteristics Graphs	 5
3.	Protection	 8
4.	Dimming Specification	 8
5.	Reliability& standard	 9
6.	Outline Drawing & Dimension	 10
7.	Label Structure	 11
8.	Packing Structure	 11
9.	Precautions in Handling & Use	 12

# 1. Characteristics

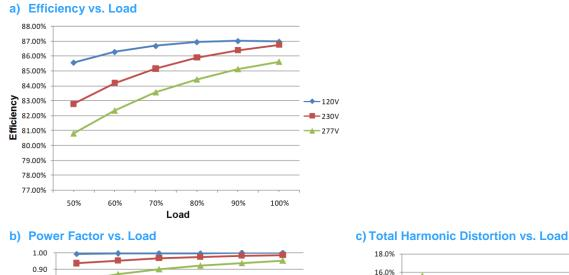
Article				Specification				
		Symbol	Min.	Тур.	Max.	Unit	Note	
INPUT SPECIFICAT	IONS							
Nominal Voltage		Vin	120		277	Vac		
Nominal Frequency		Fin		50 / 60		Hz		
	At 110 Vac	lin			0.4	A	At full load	
Input Current	At 277 Vac	lin			0.15	A	At full load	
Total Harmonic Disto	ortion	THD			20	%	At 120-277 Vac	
Power Factor		PF	0.9			-	1) At 120-277 Vac	
Efficiency		η	84	86.5		%	2) 110Vac/ 60 Hz, 100% Load	
			83	85			277Vac/ 60 Hz, 100% Load	
In-rush Current					50	A <sub>pk</sub>	@ 277Vac input, 25°C Cold start.	
OUTPUT SPECIFIC	ATIONS							
Voltage Range		Vo	18		36	Vdc		
Max. Voltage					50	Vdc	Open circuit, No-load protection No Hot plug protection	
Current Range		lo	665	700	735	mA	0-10 Fixed current	
Nominal Power	ominal Power				25	W		
Turn-on Delay Time		Td			1	S		

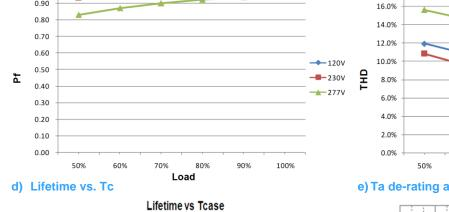
1 )  $\,$  PF, THDcan meet the electrical performance from 80% of MA X power.

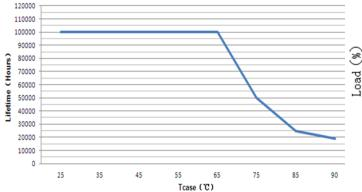
2) Measured the unit is thermally stabilized after half an hour, Ta 25  $^\circ\! C.$ 

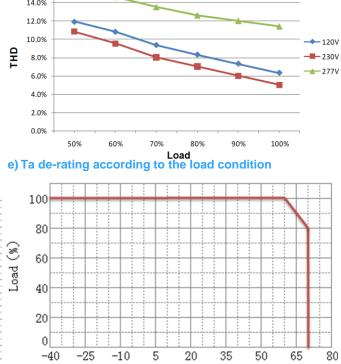
Astel		Control		Specification		11.5		
Article		Symbol	Min.	Тур.	Max.	Unit	Note	
DIMMING SPECIFICATIO	ONS							
Vdc			0		10	V	See Dimming Specification section	
Dimming voltage			1		8.5	V		
ENVIRONMENTAL SPEC	CIFICATIONS							
Operating Temperature		t <sub>a</sub>	-40		70	°C		
Operating Humidity			20		95	%		
Case Temperature		t <sub>c</sub>			88.9	°C		
Storage Temperature		t <sub>s</sub>	-40		85	°C		
Storage Humidity			10		95	%	Not condensing	
Surge Transient	L/N				±4	kV	IEC 61000-4-5	
Protection	LN / GND				±6	kV	IEC 01000-4-5	
IP Rating				IP67		-	Suitable for indoor environment	
Expected Lifetime (e-cap)			50,000			h	At $t_c = 75^{\circ}C$ , full load, 120-277 Vac	
MTBF				300,000				
Dimensions		L x W x H		193 x 42.5 x 34.5		mm		
Net Weight				550		g		

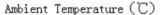
#### 2. Typical Characteristics Graphs











#### 3. Protection

#### a) Output Short Circuit Protection

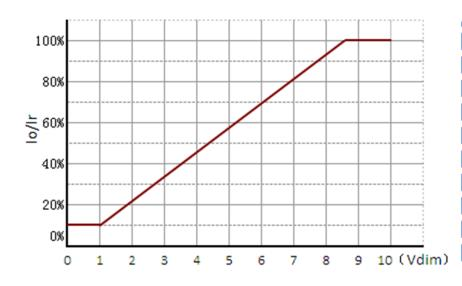
The unit is protected when output is short thus avoiding safety hazard, shock hazard and damage to the unit. After the short circuit fault condition is removed, the unit will enter the auto-recovery mode.

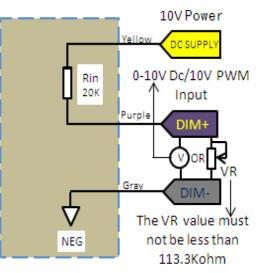
#### b) Output Over Voltage Protection

When no load condition occurs, the unit will clamp output voltage to the OVP Voltage avoiding damage to the unit (Vout < 50V). After the load is connected, the unit will enter the auto-recovery mode.

# 4. Dimming Specification

The unit has Analog Dimming (AD) function, using 0-10 Vdc. The typical dimming curve is shown below.





ARTICLE	SYMBOL	UNIT	MIN	TYP.	MAX	REMARKS
	Range	Vdc	1	-	8.5	
Dimming	Dim OFF		-		-	No Off mode
Dimining	Dim. MIN	Vdc	1	-		
	Dim. MAX	Vdc	8.5		10	

# 5. Reliability& Standards

### **Test Items and Conditions**

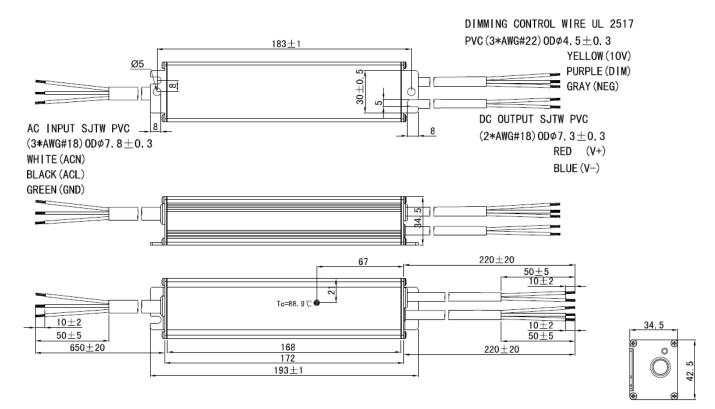
Test Item		Specification	Condition	
Leakage Current		< 0.7 mA	Vin=300V Fin=60Hz	
Earth Continuity		< 0.5 Ω	According to IEC/EN 61347	
	Input – Output	3750 Vac, 60 s, cut-off current 10 mA	100 % tested in production line	
Hi-Pot	Input – F.G	1857 Vac, 60 s, cut-off current 10 mA	100 % tested in production line	
	Output – F.G	1500 Vac, 60 s, cut-off current 10 mA	100 % tested in production line	
Insulation Resistance	Input – Output	500 Vdc, 60 s, insulation resistance 10 $M\Omega$	100 % tested in production line	
Surge	L/N	±4 kV		
Surge	LN / GND	±6 kV	According to IEC 61000-4-5	
	Contact	±8 kV		
ESD	Air	±15 kV	According to IEC 61000-4-2	

#### Safety, EMI and EMC

International Standard	Certification
IEC/EN Safety Standards for LED Lighting	IEC/EN 61347-1, IEC/EN 61347-2-13
UL Safety Standards (Class 2 Output)	UL 8750, UL1310 Class 2
	CAN/CSA-C22.2 No. 250.13-12 CAN/CSA-C22.2 No.107.1-01
Conducted and Radiated Emission Test	IEC/EN 55015
Harmonic current emissions: Class C	IEC/EN 61000-3-2
Voltage Fluctuations and Flicker	IEC/EN 61000-3-3
Electrostatic Discharge (ESD) Contact 8kV, Air 15kV	IEC/EN 61000-4-2
Radio-frequency Electromagnetic Fields	IEC/EN 61000-4-3
Electrical Fast Transients (EFT)	IEC/EN 61000-4-4
Surges: Differential 4kV, Common 6kV	IEC/EN 61000-4-5
Injected Currents, Conducted disturbances induced by Radio-Frequency fields	IEC/EN 61000-4-6
Power Frequency Magnetic Fields	IEC/EN 61000-4-8
Voltage Dips and Short Interruptions ( Class B )	IEC/EN 61000-4-11

## 6. Outline Drawing & Dimension

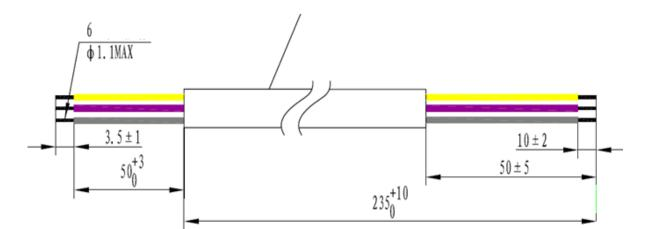
## Dimension :193 (L) x 42.5 (W) x 34.5 (H) Unit: mm

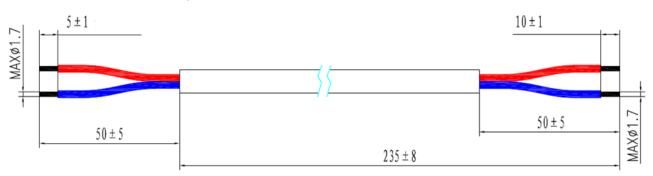


WIRE	SYMBOL	COLOR	DESCRIPTION	Cable
1	L	Black	Live	
2	N	White	Neutral	SJTW PVC,18AWG
3	FG	Green	GND	
MAXØ1.8	45± 45± 4±0.5 (a) 45±5		4±0.5 (a)	10±1 50±5

# Output harness

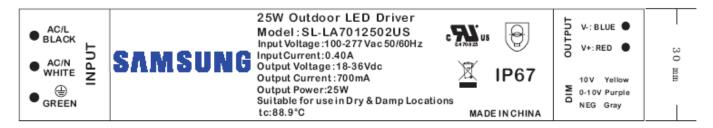
WIRE	SYMBOL	COLOR	DESCRIPTION	Cable	
1	10V	Yellow	Auxiliary 10V		
2	Dim+	Purple	External Dimming Input Port(0~10V)	UL 2517,22AWG	
3	Dim-	Grey	External Dimming Input Port(Ground)		
4	V+	Red	Positive(Anode)LED output +	SJTW	
5	V-	Blue	Negative(Cathode)LED output -	PVC,18AWG	





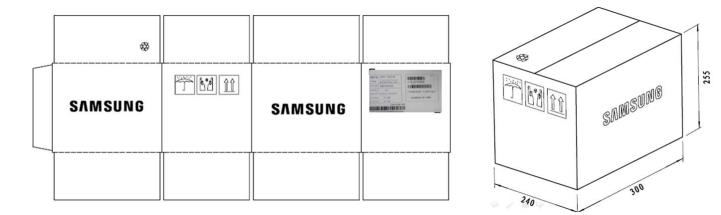
#### 7. Label Structure

167 mm
107 mm



# 8. Packing Structure

Packing material	Max. quantity (pcs)	Dimension (mm)			
	Max. quantity (pcs)	Length	Width	Height	
Outer Box	20	300	240	255	
Pallet	1280 (64 outer boxes)	1,219	1,016	1152	



### 9. Precautions in Handling & Use

- 1) To prevent the LED Driver from any defect, please handle and store it with care
  - Do not drop or give shock
  - Do not store in very humid location or at extreme temperature
  - Do not open or disassemble the product
- 2) Static electricity or surge voltage may damage the components inside LED Driver, as such please observe proper antielectrostatic working process
  - People handing the Driver should be well grounded (e.g. using ESD wrist band) and wear anti-static working clothes and gloves
  - All related devices and instruments in the production line should be well grounded (e.g. working table, measuring equipment, assembly jigs)
- 3) Observe the correct polarity of output terminal
- 4) Avoid input voltage exceeds the maximum rating, which will cause damage to the circuit and result in malfunction

# Legal and additional information.

#### About Samsung Electronics Co., Ltd.

Samsung Electronics Co., Ltd. inspires the world and shapes the future with transformative ideas and technologies that redefine the worlds of TVs, smartphones, wearable devices, tablets, cameras, digital appliances, printers, medical equipment, network systems, and semiconductor and LED solutions. We are also leading in the Internet of Things space with the open platform SmartThings, our broad range of smart devices, and through proactive cross-industry collaboration. We employ 319,000 people across 84 countries with annual sales of US \$196 billion. To discover more, and for the latest news, feature articles and press material, please visit the Samsung Newsroom at news.samsung.com

Copyright © 2016 Samsung Electronics Co., Ltd. All rights reserved. Samsung is a registered trademark of Samsung Electronics Co., Ltd. Specifications and designs are subject to change without notice. Non-metric weights and measurements are approximate. All data were deemed correct at time of creation. Samsung is not liable for errors or omissions. All brand, product,service names and logos are trademarks and/or registered trademarks of theirrespective owners and are hereby recognized and acknowledged.

Samsung Electronics Co., Ltd. 95, Samsung 2-ro Giheung-gu Yongin-si, Gyeonggi-do, 446-711 KOREA

www.samsungled.com

