

DATASHEET

Technical Data Sheet Silicon PIN Photodiode EAPDST3227A0

Features

- Fast response time
- High photo sensitivity
- Small junction capacitance
- Pb free
- The product itself will remain within RoHS compliant version.

Description

• EAPDST3227A0 is a high speed and high sensitive. PIN photodiode in miniature flat top view lens SMD package and it is molded in a black plastic. The device is Spectrally matched to visible and infrared emitting diode.

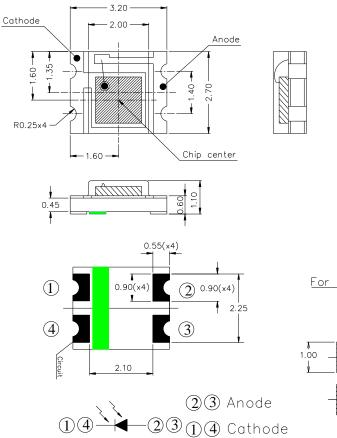
Applications

- High speed photo detector
- Copier
- Game machine

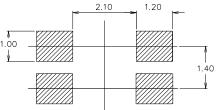
Device Selection Guide

Device No.	Chip Material	Lens Color	
EAPDST3227A0	Silicon	Black	

Package Dimensions



For reflow soldering (propose)



Notes: 1.All dimensions are in millimeters 2.Tolerances unless dimensions ±0.1mm

Absolute Maximum Ratings (Ta=25°C)

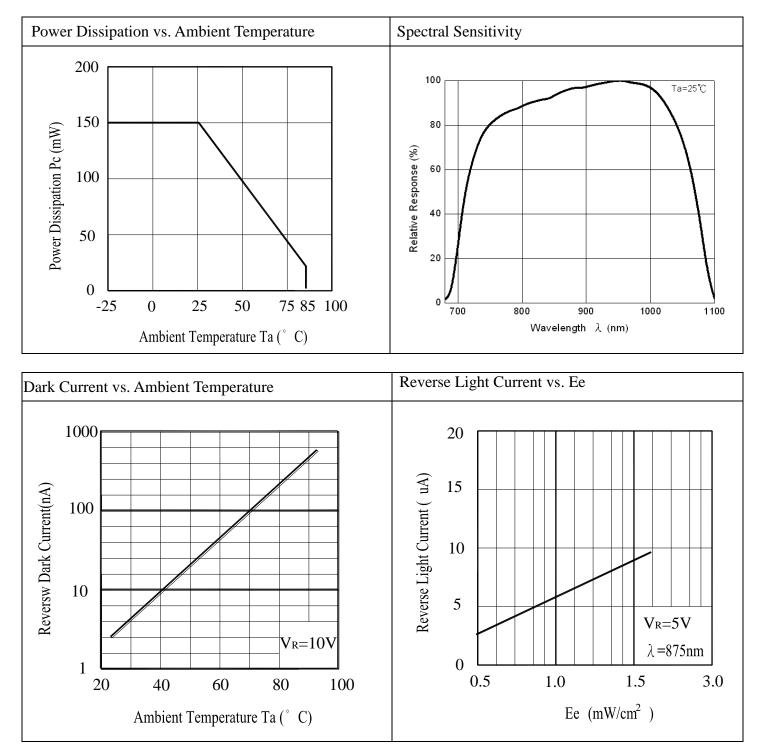
Parameter	Symbol	Rating	Unit
Reverse Voltage	V _R	32	V
Operating Temperature	Topr	-40 ~ +85	°C
Storage Temperature	Tstg	-40 ~ +100	°C
Soldering Temperature *1	Tsol	260	°C
Power Dissipation at(or below)	Pc	150	mW
ESD HMB Level	HMB	Min.2000	V

Notes: *1:Soldering time \leq 5 seconds.

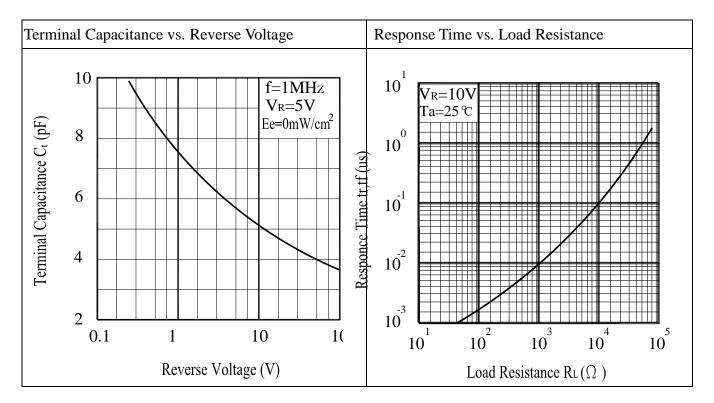
Electro-Optical Characteristics (Ta=25°C)

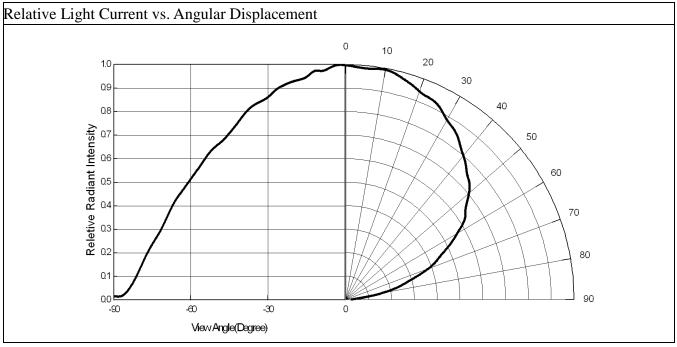
Parameter	Symbol	Min.	Тур.	Max.	Unit	Condition
Rang Of Spectral Bandwidth	λ	730		1100	nm	10% of λ _P
Wavelength Of Peak Sensitivity	λρ		940		nm	
Open-Circuit Voltage	V _{OC}		0.41		V	$\frac{\text{Ee}=5\text{mW}/\text{cm}^2}{\lambda_{P}=940\text{nm}}$
Short-Circuit Current	I _{SC}	4.0	6.5		μA	$Ee=1mW/cm^{2}$ $\lambda_{P}=875nm$
Reverse Light Current	I_L	4.2	6.5		μA	$Ee=1mW/cm^{2}$ $\lambda_{P}=875nm$ $V_{R}=5V$
Dark Reverse Current	I _D			10	nA	$Ee=0mW/cm^{2}$ $V_{R}=10V$
Reverse Breakdown Voltage	B _{VR}	32	170		V	$\begin{array}{c} \text{Ee=0mW / cm^2} \\ \text{I}_{\text{R}} = 100 \mu \text{ A} \end{array}$
Rise Time	t _r		10		nS	V _{CE} =10V
Fall Time	t _f		10			$V_{R}=5V$ $R_{L}=1000\Omega$
View Angle	2 0 1/2		130		deg	V _R =5V

Typical Electrical/Optical/Characteristics Curves for IR



AMERICAS





• Precautions For Use

1. Over-current-proof

Customer must apply resistors for protection, otherwise slight voltage shift will cause big

current change (Burn out will happen).

- 2. Storage
 - 2.1 Do not open moisture proof bag before the products are ready to use.

2.2 Before opening the package, the LEDs should be kept at 30° C or less and 90%RH or less.

2.3 The LEDs should be used within a year.

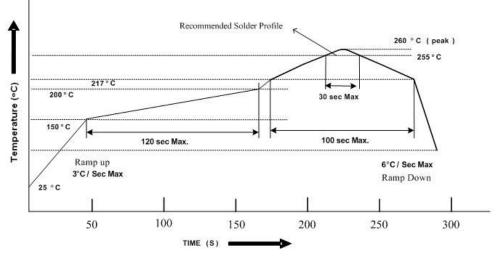
2.4 After opening the package, the LEDs should be kept at 30° C or less and 70%RH or less.

2.5 The LEDs should be used within 168 hours (7 days) after opening the package

2.6 If the moisture absorbent material (silica gel) has faded away or the LEDs have exceeded the storage time, baking treatment should be performed using the following conditions. Baking treatment : $60\pm5^{\circ}$ C for 24 hours.

3. Soldering Condition

3.1 Pb-free solder temperature profile



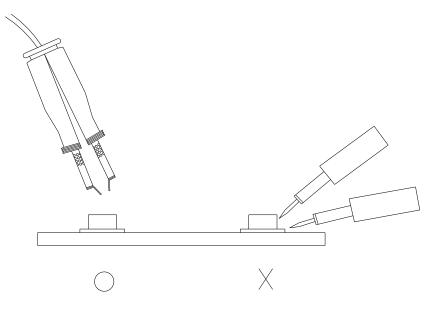
- 3.2 Reflow soldering should not be done more than two times.
- 3.3 When soldering, do not put stress on the LEDs during heating.
- 3.4 After soldering, do not warp the circuit board.

4. Soldering Iron

Each terminal is to go to the tip of soldering iron temperature less than 350° C for 3 seconds within once in less than the soldering iron capacity 25W. Leave two seconds and more intervals, and do soldering of each terminal. Be careful because the damage of the product is often started at the time of the hand solder.

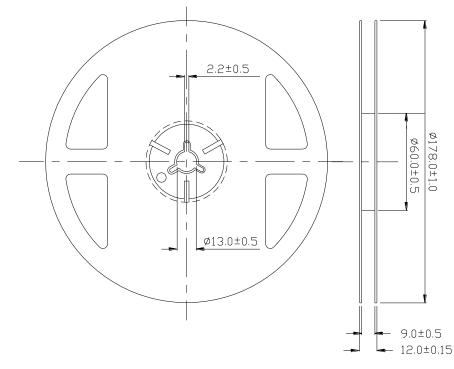
5. Repairing

Repair should not be done after the LEDs have been soldered. When repairing is unavoidable, a double-head soldering iron should be used (as below figure). It should be confirmed beforehand whether the characteristics of the LEDs will or will not be damaged by repairing.

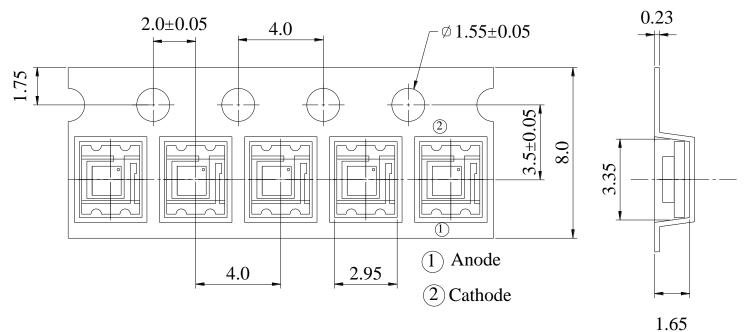




Package Dimensions

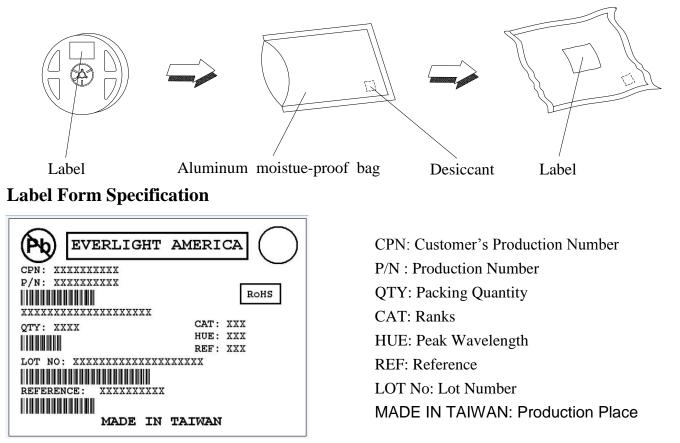


Note: The tolerances unless mentioned is ± 0.1 mm ,Unit = mm **2. Carrier Tape Dimensions:(Quantity: 3000pcs/reel)**



Note: The tolerances unless mentioned is ± 0.1 mm ,Unit = mm

Packing Procedure



Notes

- 1. Above specification may be changed without notice. EVERLIGHT will reserve authority on material change for above specification.
- 2. When using this product, please observe the absolute maximum ratings and the instructions for using outlined in these specification sheets. EVERLIGHT assumes no responsibility for any damage resulting from use of the product which does not comply with the absolute maximum ratings and the instructions included in these specification sheets.
- 3. These specification sheets include materials protected under copyright of EVERLIGHT corporation. Please don't reproduce or cause anyone to reproduce them without without Everlight Americas's consent.