

SAW Components

Data Sheet B7766





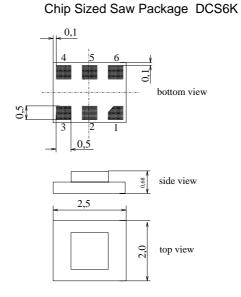
SAW Components B7766 **Low-Loss Filter** 2441,75 MHz

Data Sheet



Features

- Low-loss RF filter for bluetooth
- Usable passband 83,5 MHz
- Unbalanced to balanced operation
- Impedance transformation
- Package for Surface Mounted Technology (SMT)



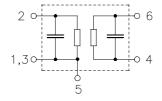
Terminals

Ni, gold-plated

Dimensions in mm, approx. weight 0,010g

Pin configuration

2	Input, unbalanced
1, 3	Input ground
4, 6	Output, balanced
5	To be grounded



Туре	Ordering code	Marking and Package according to	Packing according to
B7766	B39242-B7766-C911	C61157-A7-A123	F61074-V8153-Z000

Electrostatic Sensitive Device (ESD)

Maximum ratings

Operable temperature range	T	– 40 /+ 85	°C	
Storage temperature range	$T_{\rm stg}$	- 40 /+ 85	°C	
DC voltage	$V_{\rm DC}$	3,5	V	
ESD voltage	V_{ESD}	50*	V	Machine Model, 10 pulses
Input power max.				
24002483,5 MHz 824849, 880915 MHz	D	8	dBm	source/load impedance 50Ω /
824849, 880915 MHz	/ IN	25	ubili	120Ω c.w.
17101785, 18501910 MHz		23		

^{* -} acc. to JESD22-A115A (Machine Model), 10 negative & 10 positive pulses



SAW Components B7766

2441,75 MHz **Low-Loss Filter**

Data Sheet



Characteristics (matching for a chipset impedance of 120 $\Omega \mid \mid 0.6 \text{pF})$

Operating temperature range: $T = -40 \text{ to} + 85 \,^{\circ}\text{C}$ Terminating source impedance:

 $Z_{S} = 50\Omega \parallel 8,2nH$ $Z_{L} = (120\Omega \parallel 0,6pF) \parallel 3,9nH *)$ Terminating load impedance:

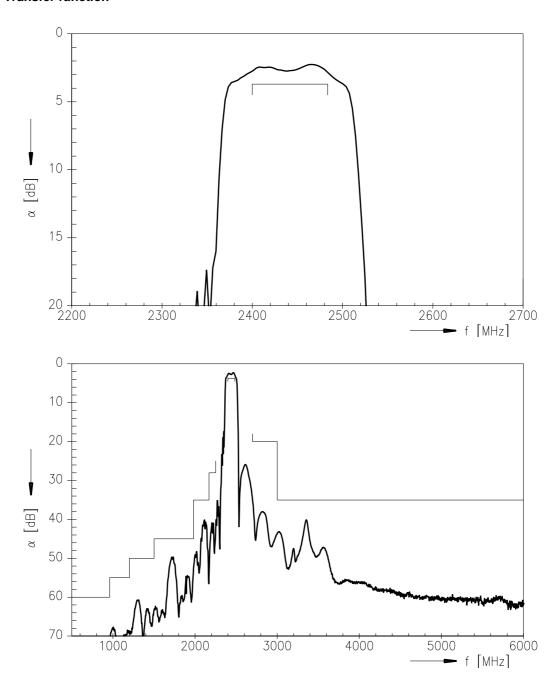
		min.	typ.	max.	
Center frequency	$f_{\rm C}$	_	2441,75	_	MHz
Maximum insertion attenuation 2400,0 2483,5 MHz	α_{max}	_	3,0	3,7	dB
Return loss 2400,0 2483,5 MHz		_	9,0	_	dB
Amplitude ripple (p-p) 2400,0 2483,5 MHz	Δα	_	1,0	2,0	dB
Attenuation	α				
500,0 960,0 MHz		60	70	_	dB
960,0 1200,0 MHz		55	68	_	dB
1200,0 1501,0 MHz		50	61	_	dB
1501,0 1980,0 MHz		45	50	_	dB
1980,0 2170,0 MHz		35	39	_	dB
2170,0 2250,0 MHz		28	40	_	dB
2700,0 3000,0 MHz		20	34	_	dB
3000,0 4000,0 MHz		35	40	_	dB
4000,0 6000,0 MHz		35	56	_	dB

^{*)} equals $120\Omega \parallel 8,2nH$



SAW Components		B7766
Low-Loss Filter		2441,75 MHz
Data Sheet	=MD	

Transfer function





SAW Components B7766
Low-Loss Filter 2441,75 MHz

Data Sheet

Published by EPCOS AG SAW MC WT, P.O. Box 80 17 09, 81617 Munich, GERMANY TEL +49 89 636 09, FAX +49 89 636 2 26 89

© EPCOS AG 2004. Reproduction, publication and dissemination of this brochure and the information contained therein without EPCOS' prior express consent is prohibited.

Purchase orders are subject to the General Conditions for the Supply of Products and Services of the Electrical and Electronics Industry recommended by the ZVEI (German Electrical and Electronic Manufacturers' Association), unless otherwise agreed.

This brochure replaces the previous edition.

For questions on technology, prices and delivery please contact the Sales Offices of EPCOS AG or the international Representatives.

Due to technical requirements components may contain dangerous substances. For information on the type in question please also contact one of our Sales Offices.