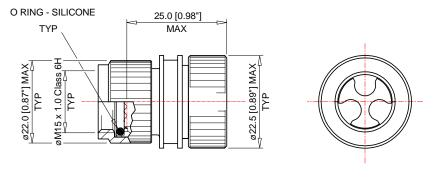
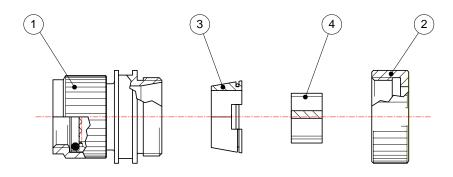
CUSTOMER DRAWING

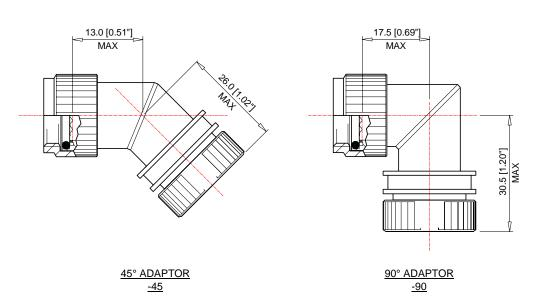
REV:

DATE: Aug 21, 2008



STRAIGHT ADAPTOR -00





Tyco Electronics		Raychem Wire and Harnessing Products 300 Constitution Drive Menlo Park, CA 94025, USA	HEXASHIELD ADAPTOR FOR CODE 40 CONNECTOR O/NO B 11 ENTRY SIZE A3 PLAIN CLAMPING NUT		
UNLESS OTHERWISE SPECIFIED DIMENSIONS ARE IN MILLIMETERS. INCH DIMENSIONS ARE SHOWN IN BRACKETS		Tyco Electronics reserves the right to amend this drawing at any time. Users should evaluate the suitability of the product for their application.	DOCUMENT NO. HEX40-KC-YY-11-A3-1		
DRAWN: IRT	DATE: AUG 2003	DCR#: ECO-08-019355	FILE: 87002/11-A3	SCALE: NONE	SHEET: 1 OF 3

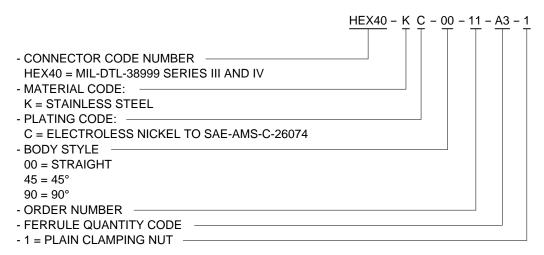
CUSTOMER DRAWING

REV:	DATE:			
Α	Aug 21, 2008			

KIT DESCRIPTION

ITEM	DESCRIPTION	MATERIAL
1	BODY ASSEMBLY	STAINLESS STEEL
2	CLAMPING NUT - PLAIN	STAINLESS STEEL
3	CONIC RING	STAINLESS STEEL
4	STAR - PLAIN	STAINLESS STEEL

PART NUMBERING

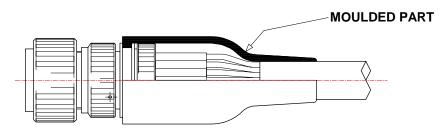


APPLICATION

- These adaptors are designed to be mounted on the following connectors:

MIL-DTL-38999 Series III and IV Shell Size B (11)

- They are qualified to the Raychem specification RB-114, when installed on metallic Mil-Specification circular connectors only.
- They are designed primarily for open wire bundle installation but are also designed to accept Raychem heat shrink moulded parts where strain relief is required see illustration.



Tyco Electronics		Raychem Wire and Harnessing Products 300 Constitution Drive Menlo Park, CA 94025, USA	HEXASHIELD ADAPTOR FOR CODE 40 CONNECTOR O/NO B 11 ENTRY SIZE A3 PLAIN CLAMPING NUT		
UNLESS OTHERWISE SPECIFIED DIMENSIONS ARE IN MILLIMETERS. INCH DIMENSIONS ARE SHOWN IN BRACKETS		Tyco Electronics reserves the right to amend this drawing at any time. Users should evaluate the suitability of the product for their application.	DOCUMENT NO. HEX40-KC-YY-11-A3-1		
DRAWN: IRT	DATE: AUG 2003	DCR#: ECO-08-019355	FILE: 87002/11-A3	SCALE: NONE	SHEET: 2 OF 3

CUSTOMER DRAWING

REV:	DATE:
Α	Aug 21, 2008

- Use in conjunction with ferrules HET-A-0XX, which are purchased separately. Refer to HET-A-0XX S.C.D. for relevant selection details.

INSTALLATION

- -See Installation Procedure RPIP-696-04 (straight bodies) or RPIP-696-07 (45° and 90° bodies) for assembly.
- -See Installation Procedure RPIP-696-00 for shield termination.

PACKAGING

- All components are supplied in a plastic bag.

NOTES!

1. Assembly is to be permanently marked with Code Identity Number and Part Number. (e.g. 06090 HEX40-KC-00-11-A3-1)

Tyco Electronics		Raychem Wire and Harnessing Products 300 Constitution Drive Menlo Park, CA 94025, USA	HEXASHIELD ADAPTOR FOR CODE 40 CONNECTOR O/NO B 11 ENTRY SIZE A3 PLAIN CLAMPING NUT		
UNLESS OTHERWISE SPECIFIED DIMENSIONS ARE IN MILLIMETERS. INCH DIMENSIONS ARE SHOWN IN BRACKETS		Tyco Electronics reserves the right to amend this drawing at any time. Users should evaluate the suitability of the product for their application.	DOCUMENT NO. HEX40-KC-YY-11-A3-1		
DRAWN: IRT	DATE: AUG 2003	DCR#: ECO-08-019355	FILE: 87002/11-A3	SCALE: NONE	SHEET: 3 OF 3