


Key Features

- The thick film is suitable for the manufacture of very high resistance values and for high voltage working components.
- The combination of high values and high working voltage makes these components ideally suited for such applications as TVs, electrical measuring equipment etc..
- Thick film metal glaze series for high ohmic values and high voltage surge rating with a range up to 10 Gohm.

Type RGP Series

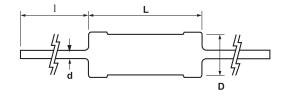


Metal glaze resistors are manufactured using thick film techniques. The ceramic slugs have the thick film applied, the film is fired and end caps are forced onto the slugs, the resistive element is spiralled to value and lead wires are welded onto the end caps. Four layers of coating are applied - the first being a phenolic resin, the other three being epoxy.

Characteristics - Electrical

	RGP0207CH	RGP50	RGP100	RGP200	RGP300	RGP400	
Rated Power @ 70°C (W):	0.25	0.5	1	2	3	4	
Resistance Range (ohms) Min:	1M0	1M0	1M0	1M0	1M0	1M0	
Max:	1G0	3G0	5G0	5G0	10G	10G	
Tolerance (%):	5 10						
Code Letter:	J K						
Temp. Coefficient Max (ppm/°C):	±350						
Selection Series:	E24						
Limiting Element Voltage (V):	750	1K0	1K5	5K0	10K	15K	
Maximum Overload Voltage (V):	1K0	1K5	2K5	7K5	15K	20K	
Operating Temp. Range (°C):	-55 to +155						
Climatic Category:	55/155/56						
Voltage Coefficient (±%/V):	0.005						
Typical Noise at 47Mohm:	0.75						
Dielectric Strength (V):	300						
Insulation Resistance (Mohms):	1000						

Dimensions

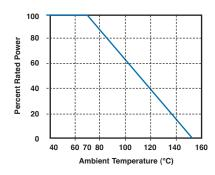


Style	L ± 1	D ± 0.5	d ± 0.1	l ± 2
RGP0207CH	6.5	2.5	0.6	28
RGP50	13.0	4.5	0.8	38
RGP100	14.5	5.5	0.8	38
RGP200	27.0	7.0	0.8	38
RGP300	42.0	7.0	0.8	38
RGP400	52.0	8.0	1.0	38



Type RGP Series

Derating Curve



Mounting

The resistors are suitable for processing on automatic insertion equipment and cutting and bending machines.

Marking

RGP0207CH are marked with a four band colour code in accordance with IEC 62. All others are marked alpha-numerically with the type, value and tolerance.

Packaging

RGP0207CH resistors are normally supplied taped in 'ammo' boxes of 2000 pieces for the range 1M1 to 100M and in boxes of 1000 for the range 101M to 1G0. All other case sizes are packed loose in polythene bags in quantities of 50 pieces per bag. Please consult the Sales Office for tape/boxed product up to 2 watt case size.

Special Requirements

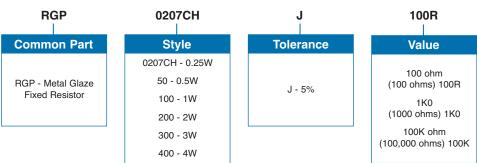
Other values and power ratings are available. Contact the Sales Office for special requirements.

Performance Characteristics

The evaluation of the performance characteristics is carried out with reference to IEC Specifications QC 400 000 and QC 400 100.

4.23 Climatic sequence4.24 Damp heat, steady state	
4.24 Damp heat, steady state	
4.25.1 Endurance at 70°C	
4.25.3 Endurance at 155°C	
TEST REF Short Term Tests ± (1% + 0.05 ohm)	
4.13 Overload	
4.16 Robustness of terminations	
4.18 Resistance to soldering heat	
4.19 Rapid change of temperature	
4.22 Vibration	

How to Order



TE Connectivity, TE connectivity (logo) and TE (logo) are trademarks.

Other logos, product and Company names mentioned herein may be trademarks of their respective owners.