

# MODEL: PJ-039-SMT-TR | DESCRIPTION: DC POWER JACK

#### **FEATURES**

- 0.65mm center pin
- 1.0 A rating
- right angle orientation
- surface mount (SMT)
- shielded





# SPECIFICATIONS

parameter	conditions/description	min	typ	max	units
rated input voltage			24		Vdc
rated input current				1.0	А
contact resistance <sup>1</sup>	between terminal and mating plug between terminal in a closed circuit			50 30	mΩ mΩ
insulation resistance	at 500 Vdc	100			MΩ
voltage withstand	for 1 minute			500	Vac
insertion/withdrawal force		0.3		3	kg
operating temperature		-25		85	°C
life	at a rate of 24 cycles/minute		5,000		cycles
flammability rating	UL94V-0				
RoHS	2011/65/EU				

Note: 1. When measured at a current of less than 100 mA/1 kHz

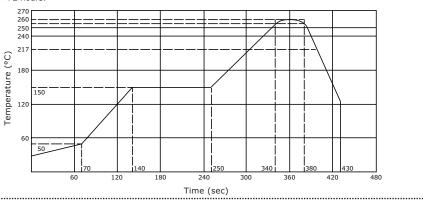
2. All specifications measured at 10~35°C, humidity at 45~85%, under standard atmospheric pressure, unless otherwise noted.

## SOLDERABILITY

.....

parameter	conditions/description	min	typ	max	units
reel storage	at relative humidity <80%			40	°C
reflow soldering <sup>3</sup>	see reflow profile	255	260	265	°C
drying conditions <sup>4</sup>	parts in reel: bake at 40°C $\pm$ 5°C for 72 hours parts removed from reel: bake at 40°C $\pm$ 5°C for 10 hours				

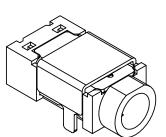
Note: 3. Must reflow solder within 72 hours from opening vacuum packaging at a temperature <30°C & relative humidity <60%. 4. When exceeding floor life by >72 hours.



CUI Inc | MODEL: PJ-039-SMT-TR | DESCRIPTION: DC POWER JACK

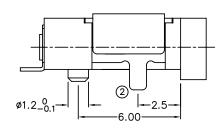
## **MECHANICAL DRAWING**

units: mm tolerance: X.X ±0.2mm X.XX ±0.1mm X.XXX ±0.05mm



(/ )]	
$\bigcirc$	plastic
-2.50-1	1.50
ø3.80	
ø2.60	+

	MATERIAL	PLATING
center pin	copper	nickel
terminal 1	brass	silver
terminal 2	copper alloy	silver
shield	brass	nickel
spring	stainless steel	
plastic	PA6T or equivalent	



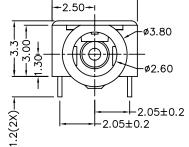
.....

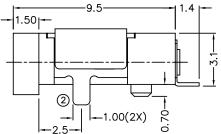
SPRING

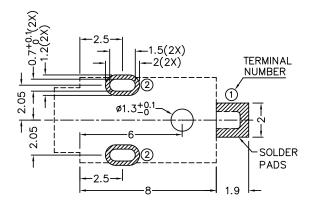
SPRING

1

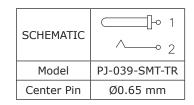
1.00



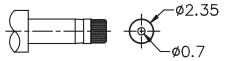




RECOMMENDED PCB LAYOUT TOLERANCE: ±0.05 (TOP VIEW)



.....



MATING PLUG Jack Insertion Depth: 7.7mm

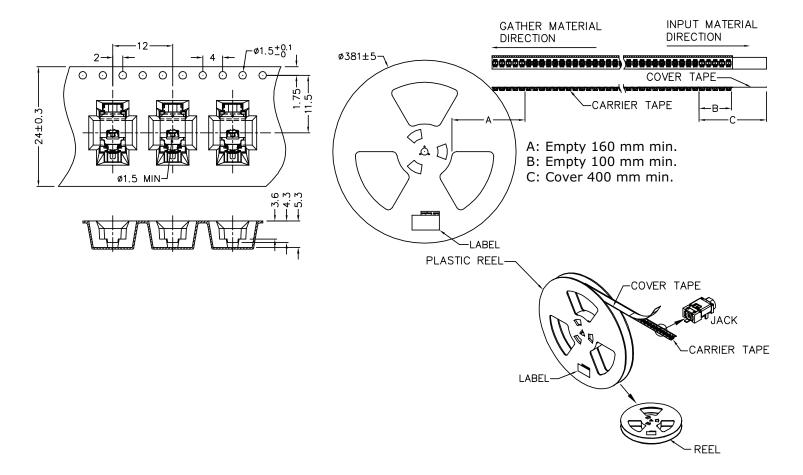
CUI Inc | MODEL: PJ-039-SMT-TR | DESCRIPTION: DC POWER JACK

### PACKAGING

units: mm

Reel Size: Ø381 mm Reel QTY: 1,200 pcs per reel

.....



.....

CUI Inc | MODEL: PJ-039-SMT-TR | DESCRIPTION: DC POWER JACK

### **REVISION HISTORY**

rev.	description	date
1.0	initial release	02/02/2007
1.01	added TR package option and jack insertion depth	11/07/2012
1.02	applied new spec template	08/28/2013
1.03	increased voltage rating	04/14/2016
1.04	changed housing, added storage and drying conditions, and tape and reel packaging details	01/03/2018

The revision history provided is for informational purposes only and is believed to be accurate.



Headquarters 20050 SW 112th Ave. Tualatin, OR 97062 800.275.4899

Fax 503.612.2383 **cui**.com techsupport@cui.com

CUI offers a one (1) year limited warranty. Complete warranty information is listed on our website.

.....

CUI reserves the right to make changes to the product at any time without notice. Information provided by CUI is believed to be accurate and reliable. However, no responsibility is assumed by CUI for its use, nor for any infringements of patents or other rights of third parties which may result from its use.

CUI products are not authorized or warranted for use as critical components in equipment that requires an extremely high level of reliability. A critical component is any component of a life support device or system whose failure to perform can be reasonably expected to cause the failure of the life support device or system, or to affect its safety or effectiveness.