

1.6x0.8x0.5mm BI-COLOR SURFACE MOUNT **LED**

Part Number: APHB1608SGYC

Super Bright Green Yellow

Features

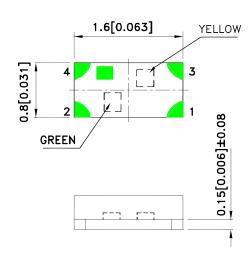
- 1.6mmX0.8mm SMT LED, 0.5mm thickness.
- Compatible with reflow soldering.
- Available in various color combination.
- Package: 2000pcs / reel.
- Moisture sensitivity level : level 3.
- Tinned pads for improved solderability.
- RoHS compliant.

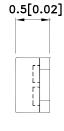
Description

The Super Bright Green source color devices are made with Gallium Phosphide Green Light Emitting Diode.

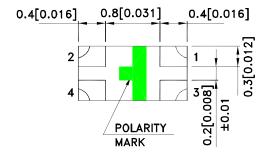
The Yellow source color devices are made with Gallium Arsenide Phosphide on Gallium Phosphide Yellow Light Emitting Diode.

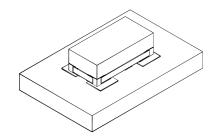
Package Dimensions











SPEC NO: DSAK7900

APPROVED: WYNEC

- 1. All dimensions are in millimeters (inches).
- 2. Tolerance is ±0.15(0.006") unless otherwise noted.
- 3.The specifications, characteristics and technical data described in the datasheet are subject to change without prior notice.

 4.The device has a single mounting surface. The device must be mounted according to the specifications.

REV NO: V.5B DATE: APR/20/2012 PAGE: 1 OF 6 **CHECKED: Allen Liu** DRAWN: D.M.Su ERP: 1203011315

Selection Guide

Part No.	Dice	Lens Type	lv (mcd) [2] @ 20mA		Viewing Angle [1]
			Min.	Тур.	201/2
APHB1608SGYC	Super Bright Green (GaP)	Water Clear	5	15	130°
	Yellow (GaAsP/GaP)	Water Clear	3	5	

- $1. \theta 1/2$ is the angle from optical centerline where the luminous intensity is 1/2 of the optical peak value.
- 2. Luminous intensity/ luminous Flux: +/-15%.
- 3. Luminous intensity value is traceable to the CIE127-2007 compliant national standards.

Electrical / Optical Characteristics at TA=25°C

Symbol	Parameter	Device	Тур.	Max.	Units	Test Conditions	
λpeak	Peak Wavelength	Super Bright Green Yellow	565 590		nm	IF=20mA	
λD [1]	Dominant Wavelength	Super Bright Green Yellow	568 588		nm	IF=20mA	
Δλ1/2	Spectral Line Half-width	Super Bright Green Yellow	30 35		nm	IF=20mA	
С	Capacitance	Super Bright Green Yellow	15 20		pF	VF=0V;f=1MHz	
VF [2]	Forward Voltage	Super Bright Green Yellow	2.2 2.1	2.5 2.5	V	I=20mA	
lr	Reverse Current	Super Bright Green Yellow		10 10	uA	V _R = 5V	

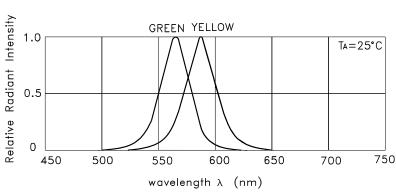
- 1.Wavelength: +/-1nm.
 2. Forward Voltage: +/-0.1V.
 3. Wavelength value is traceable to the CIE127-2007 compliant national standards.

Absolute Maximum Ratings at TA=25°C

Parameter	Super Bright Green	Yellow	Units		
Power dissipation	62.5	75	mW		
DC Forward Current	25	30	mA		
Peak Forward Current [1]	140	140	mA		
Reverse Voltage		V			
Operating Temperature	-40°C To +85°C				
Storage Temperature	-40°C To +85°C				

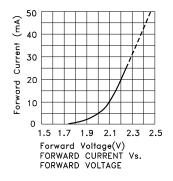
1. 1/10 Duty Cycle, 0.1ms Pulse Width.

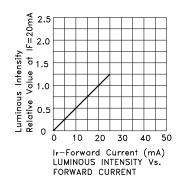
REV NO: V.5B DATE: APR/20/2012 PAGE: 2 OF 6 SPEC NO: DSAK7900 APPROVED: WYNEC **CHECKED: Allen Liu** DRAWN: D.M.Su ERP: 1203011315

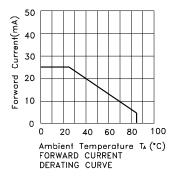


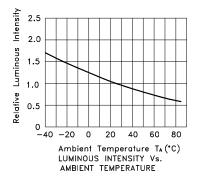
RELATIVE INTENSITY Vs. WAVELENGTH

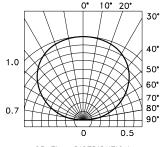
APHB1608SGYC Super Bright Green









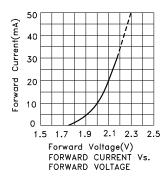


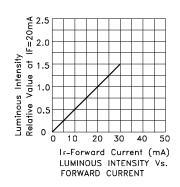
SPATIAL DISTRIBUTION

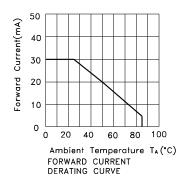
 SPEC NO: DSAK7900
 REV NO: V.5B
 DATE: APR/20/2012
 PAGE: 3 OF 6

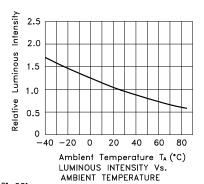
 APPROVED: WYNEC
 CHECKED: Allen Liu
 DRAWN: D.M.Su
 ERP: 1203011315

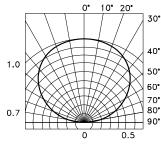
Yellow











SPATIAL DISTRIBUTION

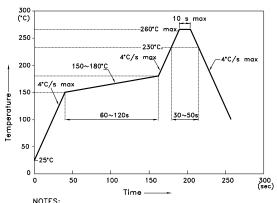
 SPEC NO: DSAK7900
 REV NO: V.5B
 DATE: APR/20/2012
 PAGE: 4 OF 6

 APPROVED: WYNEC
 CHECKED: Allen Liu
 DRAWN: D.M.Su
 ERP: 1203011315

APHB1608SGYC

Reflow soldering is recommended and the soldering profile is shown below. Other soldering methods are not recommended as they might cause damage to the product.

Reflow Soldering Profile For Lead-free SMT Process.



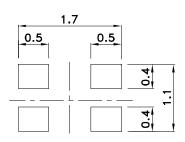
- NOTES:

 1.We recommend the reflow temperature 245°C(+/-5°C). The maximum soldering temperature should be limited to 260°C.

 2.Don't cause stress to the epoxy resin while it is exposed to high temperature.
 - to high temperature.

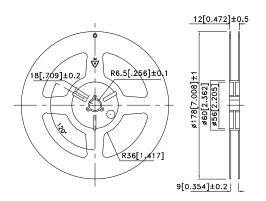
 3.Number of reflow process shall be 2 times or less.

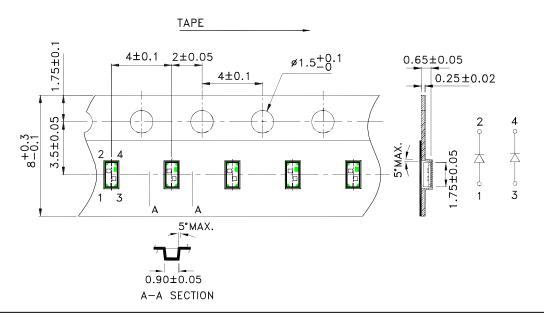
Recommended Soldering Pattern (Units: mm; Tolerance: ± 0.1)



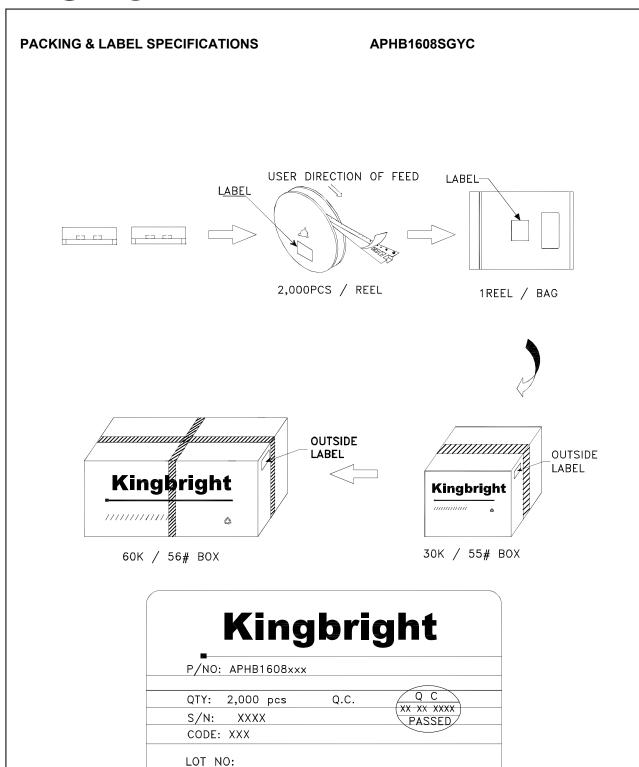
Tape Dimensions (Units : mm)

Reel Dimension





SPEC NO: DSAK7900 APPROVED: WYNEC REV NO: V.5B CHECKED: Allen Liu DATE: APR/20/2012 DRAWN: D.M.Su PAGE: 5 OF 6 ERP: 1203011315



SPEC NO: DSAK7900 APPROVED: WYNEC REV NO: V.5B CHECKED: Allen Liu DATE: APR/20/2012 DRAWN: D.M.Su

RoHS Compliant

PAGE: 6 OF 6 ERP: 1203011315