

### **Features**

- RoHS compliant\*
- Glass passivated chip
- Low reverse leakage current
- Low forward voltage drop
- High current capability

### CD214B-R350~R31000 Glass Passivated Rectifiers

#### **General Information**

The markets of portable communications, computing and video equipment are challenging the semiconductor industry to develop increasingly smaller electronic components. Bourns offers Glass Passivated Rectifiers for rectification applications, in compact chip DO-214AA (SMB) size format, which offer PCB real estate savings and are considerably smaller than most competitive parts. The Glass Passivated Rectifier Diodes offer a forward current of 3.0 A with a choice of repetitive peak reverse voltage of 50 V up to 1000 V.

Bourns® Chip Diodes conform to JEDEC standards, are easy to handle on standard pick and place equipment and their flat configuration minimizes roll away.

#### Electrical Characteristics (@ TA = 25 °C Unless Otherwise Noted)

Parameter Sy	Cumbal	CD214B-						I I mit	
	Symbol	R350	R3100	R3200	R3400	R3600	R3800	R31000	- Unit
Maximum Repetitive Peak Reverse Voltage	V <sub>RRM</sub>	50	100	200	400	600	800	1000	V
Maximum RMS Voltage	VRMS	35	70	140	280	420	560	700	V
Maximum DC Blocking Voltage	V <sub>DC</sub>	50	100	200	400	600	800	1000	V
Max. Average Forward Rectified Current <sup>1</sup>	I <sub>(AV)</sub>	3.0				А			
DC Reverse Current @ Rated DC Blocking Voltage (@T <sub>J</sub> = 25 °C)	I <sub>R</sub>	5.0				μА			
DC Reverse Current @ Rated DC Blocking Voltage (@T <sub>J</sub> = 125 °C)	I <sub>R</sub>	50				μА			
Typical Junction Capacitance <sup>2</sup>	CJ	40				pF			
Maximum Instantaneous Forward Voltage @ 1 A	VF	1.0				V			
Typical Thermal Resistance <sup>3</sup>	$R_{\theta}$ JL	13				°C/W			
Peak forward surge current 8.3 ms single half sine-wave superimposed on rated load (JEDEC Method)	IFSM	115				А			

#### Notes

- 1 See Forward Derating Curve.
- 2 Measured @ 1.0 MHz and applied reverse voltage of 4.0 VDC.
- 3 Thermal resistance from junction to ambient and from junction to lead P.C.B. mounted on 0.2 "x 0.2" (5.0 mm x 5.0 mm) copper pad areas.

### Thermal Characteristics (@ $T_A$ = 25 °C Unless Otherwise Noted)

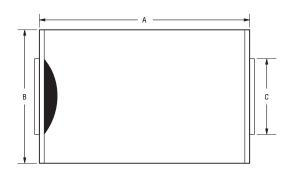
Parameter	Symbol	CD214B-R350~R31000	Unit
Operating Temperature Range	TJ	-65 to +175	°C
Storage Temperature Range	Тѕтс	-65 to +175	°C

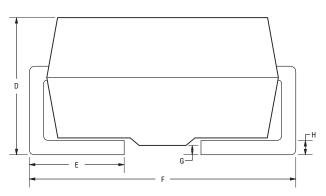
# CD214B-R350~R31000 Glass Passivated Rectifiers

## **BOURNS®**

### **Product Dimensions**

This is an RoHS compliant product. It is a molded plastic package. A cathode band indicates the polarity. The package weighs approximately 0.064 g. The package and dimensions are shown below.

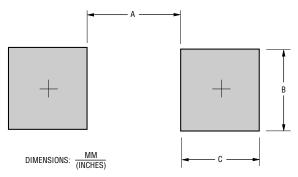





Dimensions		
А	4.06 - 4.57 (0.167 - 0.187)	
В	3.30 - 3.94 (0.130 - 0.150)	
С	1.96 - 2.21 (0.075 - 0.087)	
D	<u>2.01 - 2.62</u> (0.079 - 0.096)	
E	<u>0.76 - 1.52</u> (0.039 - 0.055)	
F	<u>5.21 - 5.59</u> (0.197 - 0.236)	
G	<u>0.05 - 0.20</u> (0.00196 - 0.00787)	
Н	<u>0.15 - 0.31</u> (0.006 - 0.016)	

DIMENSIONS:  $\frac{MM}{(INCHES)}$ 

### **Recommended Pad Layout**



Dimension	SMB (DO-214AA)		
A (Max.)	2.69		
A (IVIAX.)	(0.106)		
D (Min.)	2.10		
B (Min.)	(0.083)		
C (Min )	1.27		
C (Min.)	(0.050)		

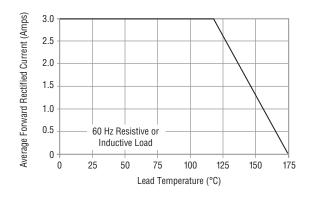


## CD214B-R350~R31000 Glass Passivated Rectifiers

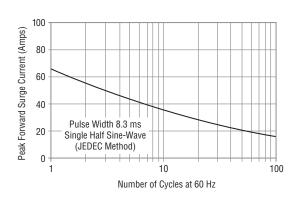
## **BOURNS**®

### **Rating and Characteristic Curves**

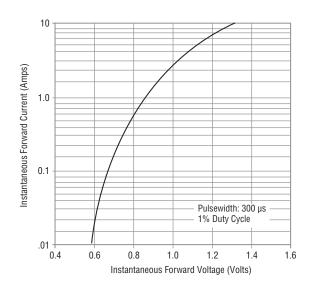
### **Forward Current Derating Curve**



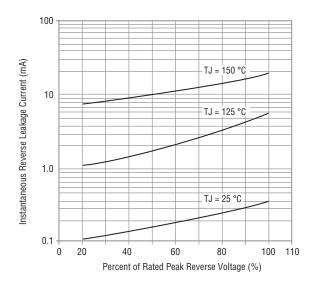
### Non-Repetitive Surge Current



### **Forward Characteristics**



### **Reverse Characteristics**

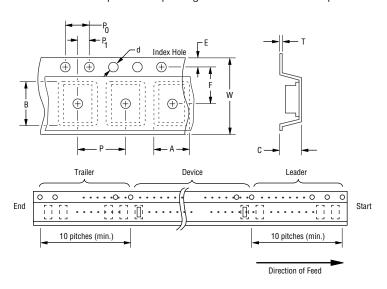


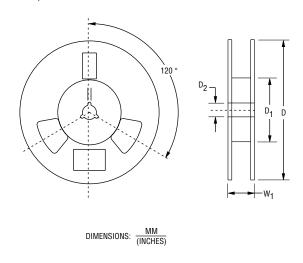
# CD214B-R350~R31000 Glass Passivated Rectifiers

### BOURNS

### **Packaging Information**

The surface mount product is packaged in an 8 mm x 4 mm tape and reel format per EIA-481 standard.





Item	Symbol	DO-214AA (SMB)		
Carrier Width	Α	1.90 ±0.10		
		(0.075 - 0.004) 4.30 ±0.10		
Carrier Length	В	(0.169 - 0.004)		
Carrier Depth	С	1.80 ±0.10		
Carrier Deptil		(0.071 - 0.004)		
Sprocket Hole	d	1.55 ±0.05		
oproduct riolo	<u> </u>	(0.061 - 0.002)		
Reel Outside Diameter	D	178		
		(7.008)		
Reel Inner Diameter	D <sub>1</sub>	(3.150) Min.		
		(3.130) 13.0 ±0.20		
Feed Hole Diameter	D <sub>2</sub>	(0.512 - 0.008)		
		1.75 ±0.10		
Sprocket Hole Position	E	(0.069 - 0.004)		
	_	3.50 ±0.05		
Punch Hole Position	F	(0.138 - 0.002)		
5 5		4.00 ±0.10		
Punch Hole Pitch	P	(0.157 - 0.004)		
Corrected Liele Ditch	D-	4.00 ±0.10		
Sprocket Hole Pitch	P <sub>0</sub>	(0.157 - 0.004)		
Embossment Center	P <sub>1</sub>	2.00 ±0.05		
Embossinent Center	Г1	(0.079 - 0.002)		
Overall Tape Thickness	Т	0.20 ±0.10		
Overall Tape Trilckiness	'	(0.008 - 0.004)		
Tape Width	w	8.00 ±0.20		
Tape Widii	**	(0.315 - 0.008)		
Reel Width	W <sub>1</sub>	$\frac{13.5}{(0.53.4)}$ Max.		
	1	(0.531)		
Quantity per Reel	_	2,500		

### **BOURNS**®

Asia-Pacific:

Tel: +886-2 2562-4117 • Fax: +886-2 2562-4116

Europe:

Tel: +41-41 768 5555 • Fax: +41-41 768 5510

The Americas:

Tel: +1-951 781-5500 • Fax: +1-951 781-5700

www.bourns.com

REV. 06/11