

July 2016

# Chip beads

For power line

**MPZ** series

MPZ0603 Type

**MPZ0603** 

0603[0201 inch]\*

\* Dimensions code JIS[EIA]



## Reminders for using these products

Before using these products, be sure to request the delivery specifications.

### Safety reminders

Please pay sufficient attention to the warnings for safe designing when using this products.

A Damindon
<u> </u>
The storage period is less than 12 months.Be sure to follow the storage conditions (temperature:5 to 40°C, humidity:10 to 75% RH or less).
If the storage period elapses, the soldering of the terminal electrodes may deteriorate.
Do not use or store in locations where there are conditions such as gas corrosion (salt, acid, alkali, etc.).
Before soldering, be sure to preheat components.  The preheating temperature should be set so that the temperature difference between the solder temperature and chip temperature does not exceed 150°C.
Soldering corrections after mounting should be within the range of the conditions determined in the specifications.  If overheated, a short circuit, performance deterioration, or lifespan shortening may occur.
When embedding a printed circuit board where a chip is mounted to a set, be sure that residual stress is not given to the chip due to the overall distortion of the printed circuit board and partial distortion such as at screw tightening portions.
Self heating (temperature increase) occurs when the power is turned ON, so the tolerance should be sufficient for the set therma design.
Carefully lay out the coil for the circuit board design of the non-magnetic shield type.  A malfunction may occur due to magnetic interference.
Use a wrist band to discharge static electricity in your body through the grounding wire.
Do not expose the products to magnets or magnetic fields.
Do not use for a purpose outside of the contents regulated in the delivery specifications.
The products listed on this catalog are intended for use in general electronic equipment (AV equipment, telecommunications equipment, home appliances, amusement equipment, computer equipment, personal equipment, office equipment, measurement equipment, industrial robots) under a normal operation and use condition.  The products are not designed or warranted to meet the requirements of the applications listed below, whose performance and/or quality require a more stringent level of safety or reliability, or whose failure, malfunction or trouble could cause serious damage to society person or property.

- (1) Aerospace/aviation equipment
- (2) Transportation equipment (cars, electric trains, ships, etc.)
- (3) Medical equipment
- (4) Power-generation control equipment

set forth in the each catalog, please contact us.

- (5) Atomic energy-related equipment
- (6) Seabed equipment
- (7) Transportation control equipment

- (8) Public information-processing equipment
- (9) Military equipment
- (10) Electric heating apparatus, burning equipment
- (11) Disaster prevention/crime prevention equipment
- (12) Safety equipment
- (13) Other applications that are not considered general-purpose applications

When designing your equipment even for general-purpose applications, you are kindly requested to take into consideration securing protection circuit/device or providing backup circuits in your equipment.

If you intend to use the products in the applications listed below or if you have special requirements exceeding the range or conditions



## Chip beads

### For power line

Product compatible with RoHS directive
Halogen-free
Compatible with lead-free solders

# Overview of MPZ0603 type


#### **FEATURES**

- O Noise reduction solution for power line.
- Ocompared to the MMZ series, has low direct current resistance for compatibility with large currents, optimal for low power consumption.
- O Performs well even in signal lines where low direct current resistance is required.

#### APPLICATION

- O Noise removal for mobile devices such as smartphones and tablet terminals, and various modules.
- O Noise removal for PCs and recorders, household appliances such as STBs, smart grids, and industrial equipment.

### ■ PART NUMBER CONSTRUCTION



### ■ OPERATING TEMPERATURE RANGE, PACKAGE QUANTITY, PRODUCT WEIGHT

	Temperatu	ire ranges	Package quantity	Individual weight
Туре	Operating temperature	Storage temperature*		
	(°C)	(°C)	(pieces/reel)	(mg)
MPZ0603	-55 to +125	-55 to +125	15,000	0.3

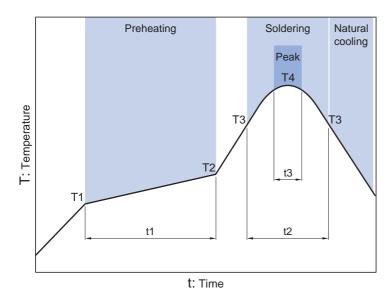
<sup>\*</sup> The storage temperature range is for after the circuit board is mounted.

RoHS Directive Compliant Product: See the following for more details.https://product.tdk.com/info/en/environment/rohs/index.html

O Halogen-free: indicates that CI content is less than 900ppm, Br content is less than 900ppm, and that the total CI and Br content is less than 1500ppm.



### ■ RECOMMENDED REFLOW PROFILE



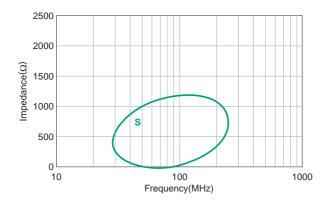
Preheatir	ng		Soldering		Peak	
Temp.		Time	Temp.	Time	Temp.	Time
T1	T2	t1	Т3	t2	T4	t3
150°C	180°C	60 to 120s	230°C	30 to 60s	250 to 260°C	10s



### ■ MATERIAL CHARACTERISTIC

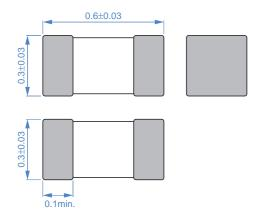
S material: Standard type that features impedance characteristics similar to those of a typical ferrite core. For signal line applications in which the blocking region is near 100MHz. Impedance values selected for effectiveness at 40 to 300MHz.

### **TYPICAL MATERIAL IMPEDANCE CHARACTERISTICS**





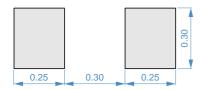
### **SHAPE & DIMENSIONS**





Dimensions in mm

### ■ RECOMMENDED LAND PATTERN



Dimensions in mm



### **ELECTRICAL CHARACTERISTICS**

### **CHARACTERISTICS SPECIFICATION TABLE**

Impedance		DC resistance	Rated current	Part No.
[100MHz]				
<b>(</b> Ω <b>)</b>	Tolerance	( $\Omega$ )max.	(A)max.	
22	±25%	0.065	1.0	MPZ0603S220CT000
33	±25%	0.090	0.75	MPZ0603S330CT000
47	±25%	0.120	0.50	MPZ0603S470CT000

#### O Measurement equipment

Measurement item	Product No.	Manufacturer	
Impedance	E4991A+16197	Keysight Technologies	
DC resistance	Type-7556	Yokogawa	

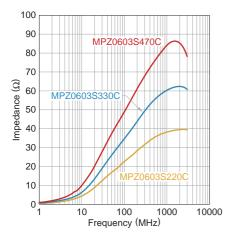
<sup>\*</sup> Equivalent measurement equipment may be used.



### **ELECTRICAL CHARACTERISTICS**

 $\ \square$  Z VS. FREQUENCY CHARACTERISTICS (BY SERIES)

MPZ0603S series

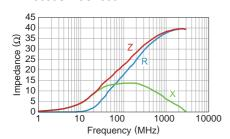




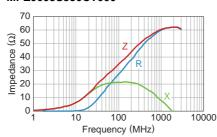
### **ELECTRICAL CHARACTERISTICS**

### **□Z, X, R VS. FREQUENCY CHARACTERISTICS**

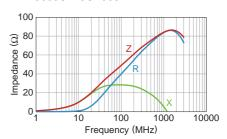
#### MPZ0603S220CT000



#### MPZ0603S330CT000



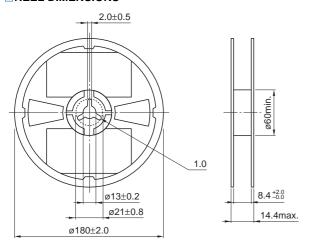
#### MPZ0603S470CT000





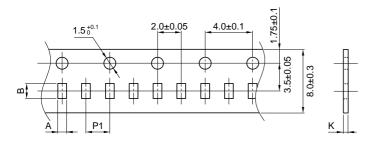
### **■PACKAGING STYLE**

#### **□REEL DIMENSIONS**



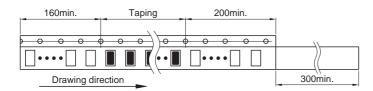
Dimensions in mm

#### **TAPE DIMENSIONS**



Dimensions in mm

Туре	Α	В	P1	K
MPZ0603	0.38±0.05	0.68±0.05	2.0±0.05	0.5max.



Dimensions in mm