

PDM24499 4-Port MIMO Antenna

Smart Technology. Delivered.



2.4-2.5 and 4.9-5.95 GHz 9 dBi WALL/POLE-MOUNTED MIMO ANTENNA

The PDM24499 antenna is a dual-band, 4-port directional antenna for use in 802.11n MIMO applications. Equipped with two vertically-polarized ports and two horizontally-polarized ports, the antenna is designed to take advantage of both polarization and spatial separation to enhance coverage areas populated with obstructions. Housed in a compact, low-profile polycarbonate radome and equipped with an articulating arm, the antenna can be wall/pole-mounted and oriented to take full advantage of the antenna's directionality.

The radiation patterns are uniform and symmetrical, providing high levels of signal density into defined coverage zones. This antenna greatly enhances the performance of 802.11n systems where physical obstructions are anticipated. The dual-band frequency coverage means that a single type of antenna can be deployed with any MIMO radio in the 2.4-2.5 GHz and 4.9-5.95 GHz bands.

FEATURES

- Vertically and horizontally polarized radiating elements in a single solution
- Compact low-profile housing
- Equitable for both indoor and outdoor solutions
- Wide-band 2.4-2.5 GHz and 4.9-5.95 GHz performance

SPECIFICATIONS

MARKETS

- 802.11n MIMO
- Offices, hotels, and college campuses
- Airports and hospitals
- Bus terminals and train stations
- Museums, libraries, and retail malls
- Outdoor networks

PARAMETER	SPECIFICATIONS		
Antenna Model	PDM24499		
Number of Ports	Four		
Frequency Bands, MHz	2400-2500	4900-5950	
Peak Gain, Avg. V-pol, dBi	8.4	8.9	
Peak Gain, Avg. H-pol, dBi	6.7	6.6	
Peak Gain, Max. V-pol, dBi	8.6	9.6	
Peak Gain, Max. H-pol, dBi	6.9	7.1	
Max Gain ± 30° above Horizon, dBi	NA	3.0	
Azimuth 3 dB Beamwidth, Typ (V-pol/H-pol)	101°/142°	97°/81°	
Elevation 3 dB Beamwidth, Typ (V-pol/H-pol)	43°/40°	30°/41°	
VSWR (Avg)	1.3:1		
VSWR (Max)	<2.0:1		
Port-to-Port Isolation (Avg)	25 dB	35 dB	
Port-to-Port Isolation (Max)	>18 dB	>24 dB	
Front-to-Back Ratio V-pol	>20 dB		
Front-to-Back Ratio H-pol	>10 dB		
Nominal Impedance	50Ω		
Polarization	Two-ports vertical, two-ports horizontal		
Maximum Input Power (per port)	10 W (ambient temperature of 25°C/77°F		
Dimensions (H x L x W)	26 mm x 305 mm x 178 mm (1.0 in. x 12.0 in. x 7.0 in.)		
Weight (without mount)	0.72 kg (1.58 lbs)		
Mounting	Articulating Mount, Mast, or Flush Mount		
Wind Survival	220 km/hr (136 mph)		
Wind Operational	160 km/hr (100 mph)		
Operating Temperature	-30°C to +70°C (-22°F to +158°F)		
Storage Temperature	-40°C to +85°C (-40°F to +185°F)		
Radome	PC + ABS, UL94-V0, White		
Ingress Protection	IP67		
Material Compliance	RoHS		

CONFIGURATION

PART NUMBER	CABLE LENGTH	CONNECTOR
PDM24499-FNF	NA	Fixed Type N- female

Americas: +1.847 839.6925 IAS-AmericasSales@lairdtech.com Europe: +44.1628.858941 IAS-EUSales@lairdtech.com Asia:

IAS-AsiaSales@lairdtech.com

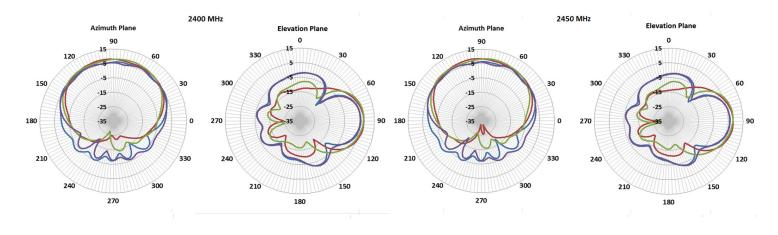
Middle East and Africa: +44.1628.858941 IAS-MEAUSales@lairdtech.com www.lairdtech.com

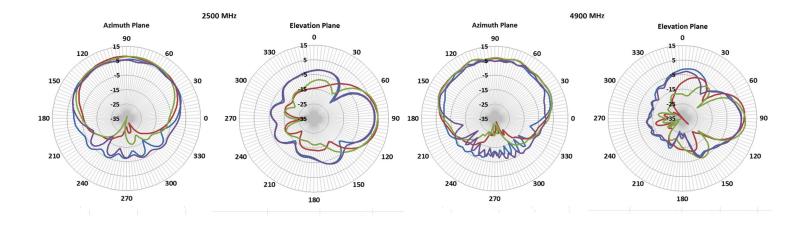


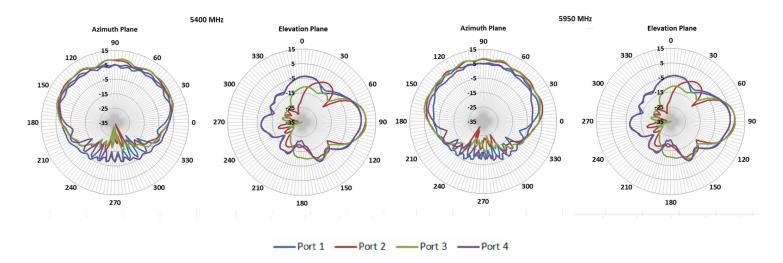
Smart Technology. Delivered.

PDM24499 4-Port MIMO Antenna

RADIATION PATTERNS







ANT-DS-PDM24499 0417

Any information furnished by Laird Inc. and its agents is believed to be accurate and reliable. All specifications are subject to change without notice. Responsibility for the use and application of Laird materials rests with the end user, since Laird and its agents cannot be aware of all potential uses. Laird makes no warranties as to the fitness, merchantability or situability of any Laird materials or products for any specific or general uses. Laird shall not be liable for incidental or consequential damages of any kind. All Laird products are sold pursuant to the Laird Terms and Conditions of sale in effect from time to time, a copy of which will be furnished upon request. © Copyright 2017 Laird Inc. All Rights Reserved. Laird, Laird Technologies, the Laird Logo, and other marks are trade marks or trade marks of Laird na. Or any fihid parties. Nothing herein provides a license under any Laird or any kind party intellectual property rights.