

# Multilayer Antenna (Triple Band type)

For 1574-1577MHz / 2400-2484MHz / 5150-5850MHz

# ANT025020LCT1575MA1

2.5x2.0mm [EIA 1008]\*

\* Dimensions Code JIS[EIA]



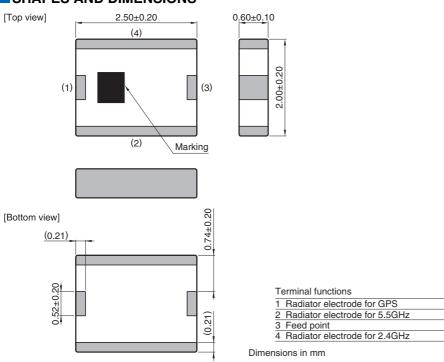
# Multilayer Antenna (Triple Band type)

Conformity to RoHS Directive

For 1574-1577MHz / 2400-2484MHz / 5150-5850MHz

# ANT025020LCT1575MA1

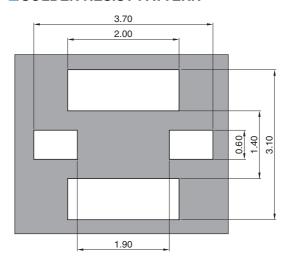
#### SHAPES AND DIMENSIONS



#### ■ RECOMMENDED LAND PATTERN

# 

#### **SOLDER RESIST PATTERN**



Dimensions in mm

RoHS Directive Compliant Product: See the following for more details.https://product.tdk.com/info/en/environment/rohs/index.html

<sup>•</sup> All specifications are subject to change without notice.

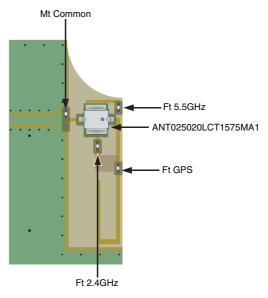
<sup>•</sup> Before using these products, be sure to request the delivery specifications.



#### **EVALUATION BOARD**

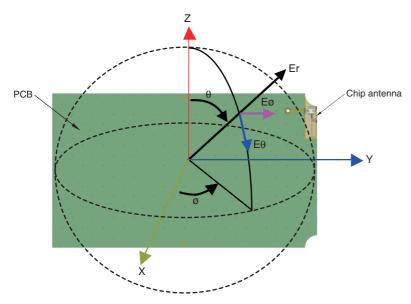


PCB size: 130mm x 75mm x 1mm Antenna area: 16 x 6 mm



•	Component P/N
Ft GPS	3.0nH
Ft 2.4GHz	1.6pF
Ft 5.5GHz	1.0nH
Mt Common	2.7nH

#### ☐ Measurement condition for Radiation Pattern



- All specifications are subject to change without notice.Before using these products, be sure to request the delivery specifications.



#### **ELECTRICAL CHARACTERISTICS**

Item	Frequency Range (MHz)	Min.	Тур.	Max.
	1574 to 1577	_	1.30	4.0
VSWR	2400 to 2484	_	1.80	4.0
	5150 to 5850	_	2.40	4.0
Polarization			Linear	
PCB size (mm)			130 x 75	
Antenna keep-out area (mm) 16 x 6				
Characteristic Impedance ( $\Omega$ )			50 (Nominal)	

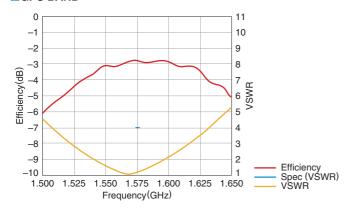
<sup>•</sup> This is typical antenna performance with the standard PCB.

#### **TEMPERATURE RANGE**

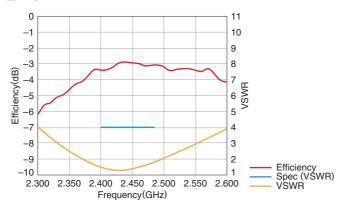
Operating temperature	Storage temperature
(°C)	(°C)
-40 to +85	-40 to +85

#### **FREQUENCY CHARACTERISTICS**

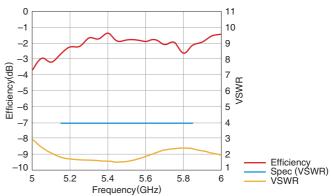
#### **□GPS BAND**



#### **□2.4GHz BAND**



#### □5.5GHz BAND



• Tested antenna has been soldered. Evaluation board size is 130x75x1 mm.

<sup>•</sup> All specifications are subject to change without notice.

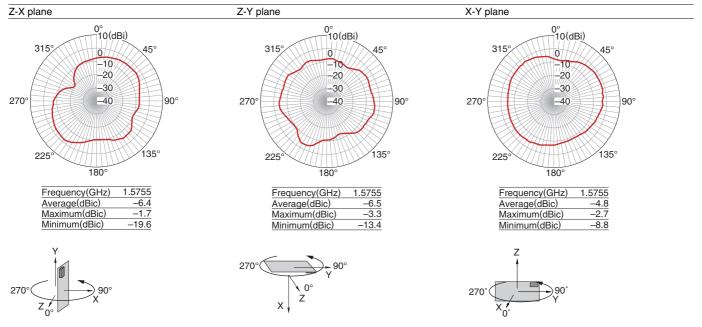
<sup>•</sup> Before using these products, be sure to request the delivery specifications.



#### **RADIATION PATTERNS**

#### **□GPS BAND**

#### **RHCP**



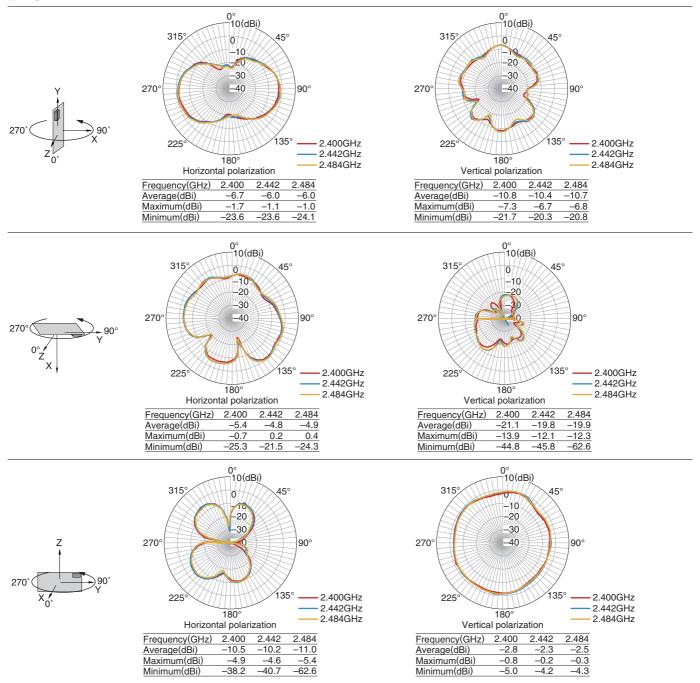
Tested antenna has been soldered. Evaluation board size is 130x75x1 mm.

<sup>•</sup> All specifications are subject to change without notice.

<sup>•</sup> Before using these products, be sure to request the delivery specifications.

#### **RADIATION PATTERNS**

#### **□2.4GHz BAND**



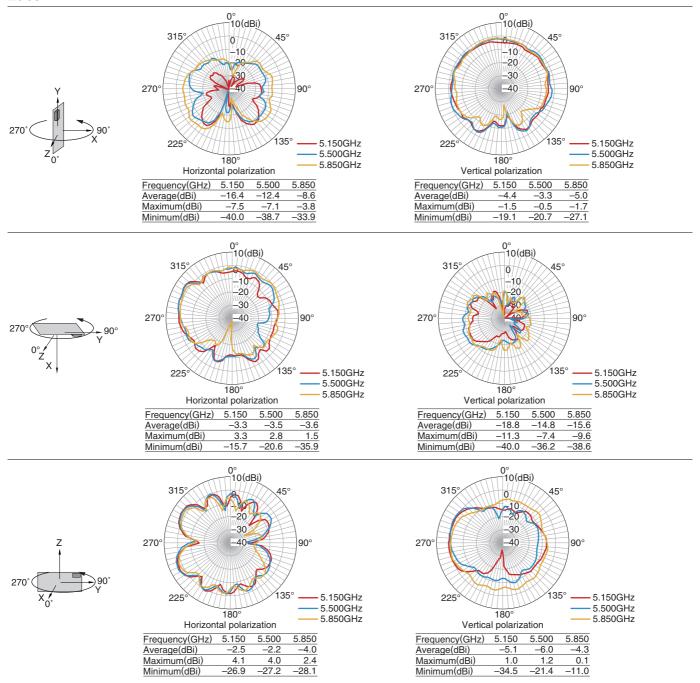
• Tested antenna has been soldered. Evaluation board size is 130x75x1 mm.

- All specifications are subject to change without notice.
- Before using these products, be sure to request the delivery specifications.



#### **RADIATION PATTERNS**

#### □5.5GHz BAND

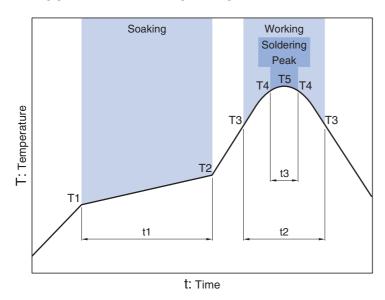


• Tested antenna has been soldered. Evaluation board size is 130x75x1 mm.

- All specifications are subject to change without notice.
- Before using these products, be sure to request the delivery specifications.



#### ■ RECOMMENDED REFLOW PROFILE

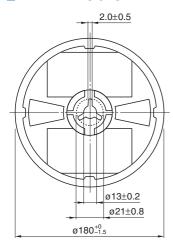


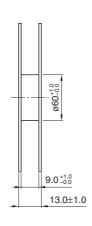
Soaking			Working		Soldering Peak		
Temp.		Time	Temp.	Time	Temp.	Time	Temp.
T1	T2	t1	Т3	t2	T4	t3	T5
150°C	180°C	60 to 120s	230°C	30 to 60s	247 to 253°C	within 10s	260°C max.

All specifications are subject to change without notice.Before using these products, be sure to request the delivery specifications.

#### **■PACKAGING STYLE**

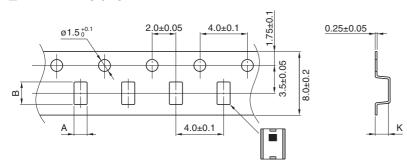
#### □REEL DIMENSIONS





Dimensions in mm

#### **TAPE DIMENSIONS**



	Dim	ensions in mn
Α	В	K
2.35±0.05	2.85±0.05	0.90±0.05

#### **■PACKAGE QUANTITY**

Standard package quantity
(pieces/reel)
2.000

All specifications are subject to change without notice.Before using these products, be sure to request the delivery specifications.



#### REMINDERS FOR USING THESE PRODUCTS

Before using these products, be sure to request the delivery specifications.

#### SAFETY REMINDERS

Please pay sufficient attention to the warnings for safe designing when using these products.

#### **⚠** REMINDERS

The products listed on this catalog are intended for use in general electronic equipment (AV equipment, telecommunications equipment, home appliances, amusement equipment, computer equipment, personal equipment, office equipment, measurement equipment, industrial robots) under a normal operation and use condition.

The products are not designed or warranted to meet the requirements of the applications listed below, whose performance and/or quality require a more stringent level of safety or reliability, or whose failure, malfunction or trouble could cause serious damage to society, person or property.

Please understand that we are not responsible for any damage or liability caused by use of the products in any of the applications below or for any other use exceeding the range or conditions set forth in this catalog.

- (1) Aerospace/Aviation equipment
- (2) Transportation equipment (cars, electric trains, ships, etc.)
- (3) Medical equipment
- (4) Power-generation control equipment
- (5) Atomic energy-related equipment
- (6) Seabed equipment
- (7) Transportation control equipment

- (8) Public information-processing equipment
- (9) Military equipment
- (10) Electric heating apparatus, burning equipment
- (11) Disaster prevention/crime prevention equipment
- (12) Safety equipment
- (13) Other applications that are not considered general-purpose applications

When using this product in general-purpose applications, you are kindly requested to take into consideration securing protection circuit/equipment or providing backup circuits, etc., to ensure higher safety.

All specifications are subject to change without notice.

<sup>•</sup> Before using these products, be sure to request the delivery specifications.