

# STPS3H100-Y

### Automotive power Schottky rectifier

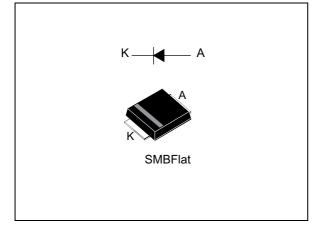
#### Datasheet - production data



This Schottky rectifier is packaged in SMBFlat and designed for high frequency miniature switched mode power supplies such as adaptors and on board DC to DC converters for automotive applications.

#### Table 1. Device summary

	-
Symbol	Value
I <sub>F(AV)</sub>	3 A
V <sub>RRM</sub>	100 V
T <sub>j</sub> (max.)	175 °C
V <sub>F</sub> (typ.)	0.63 V



### Features



- AEC-Q101 qualified
- Negligible switching losses
- High junction temperature capability
- Low leakage current
- Good trade-off between leakage current and forward voltage drop
- Avalanche specification
- ECOPACK<sup>®</sup> compliant component
- PPAP capable
- V<sub>RRM</sub> guaranteed from -40 to +175 °C

This is information on a product in full production.

## 1 Characteristics

Symbol	Parameter			Unit		
V <sub>RRM</sub>	Repetitive peak reverse voltage, T <sub>j</sub> = -40 °C to +175 °C			V		
I <sub>F(AV)</sub>	Average forward current	$T_L = 125 \text{ °C}, \delta = 0.5 \text{ square wave}$	3	А		
I <sub>FSM</sub> Surg	Surge non repetitive forward current	t <sub>p</sub> = 10 ms sinusoidal	25	А		
	Surge non repetitive forward current	t <sub>p</sub> = 8.3 ms sinusoidal	26.4			
P <sub>ARM</sub>	Repetitive peak avalanche power	t <sub>p</sub> = 10 μs   T <sub>j</sub> = 125 °C	170	W		
T <sub>stg</sub>	Storage temperature range			°C		
Тj	Maximum operating junction temperature			°C		

### Table 2. Absolute ratings (limiting values)

### Table 3. Thermal resistance

Symbol	Parameter	Тур.	Max.	Unit
R <sub>th(j-l)</sub>	Junction to lead	15	20	°C/W

Symbol	Parameter	Test conditions		Min.	Тур.	Max.	Unit
I <sub>R</sub> <sup>(1)</sup>	Reverse leakage current	T <sub>j</sub> = 25 °C	V <sub>R</sub> = 100 V	-		1	μA
		T <sub>j</sub> = 125 °C		-	0.4	1	mA
		T <sub>j</sub> = 150 °C		-		3.3	
V <sub>F</sub> <sup>(2)</sup>	Forward voltage drop	T <sub>j</sub> = 25 °C	I <sub>F</sub> = 3 A	-		0.84	V
		T <sub>j</sub> = 125 °C		-	0.63	0.68	
		T <sub>j</sub> = 25 °C	I <sub>F</sub> = 6 A	-		0.94	
		T <sub>j</sub> = 125 °C		-	0.71	0.80	

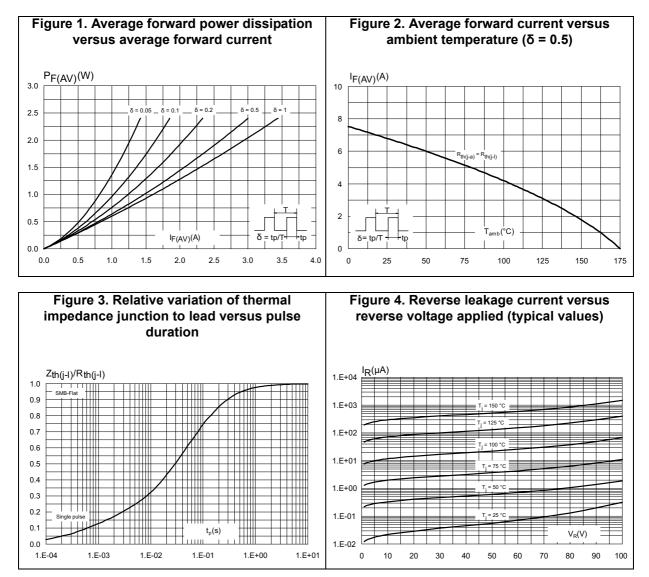
### Table 4. Static electrical characteristics

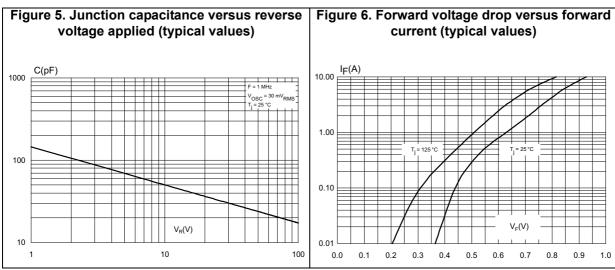
1. Pulse test: tp = 5 ms,  $\delta$  < 2%

2. Pulse test: tp = 380  $\mu$ s,  $\delta$  < 2%

To evaluate the conduction losses, use the following equation: P = 0.56 x  $I_{F(AV)}$  + 0.04 x  ${I_F}^2_{(RMS)}$ 



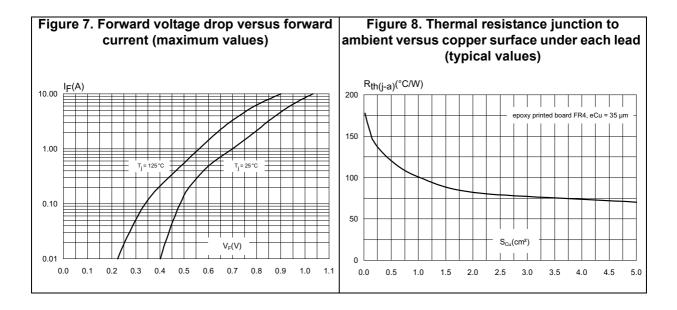






DocID028817 Rev 1

1.0





### 2 Package information

- Epoxy meets UL94,V0
- Lead-free package

In order to meet environmental requirements, ST offers these devices in different grades of ECOPACK<sup>®</sup> packages, depending on their level of environmental compliance. ECOPACK<sup>®</sup> specifications, grade definitions and product status are available at: *www.st.com*. ECOPACK<sup>®</sup> is an ST trademark.

### 2.1 SMBFlat package information

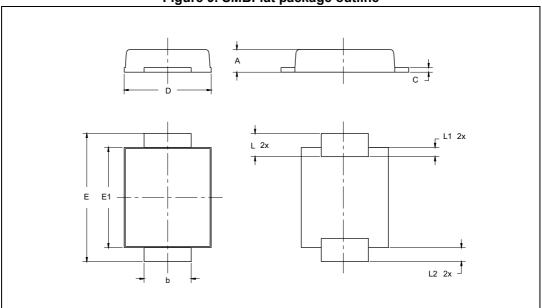
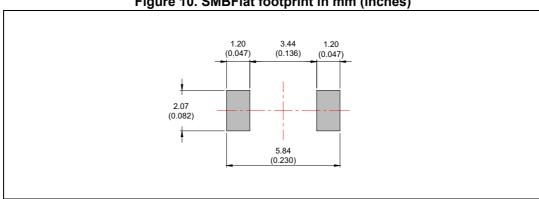


Figure 9. SMBFlat package outline



	Dimensions						
Ref.	Millimeters			Inches <sup>(1)</sup>			
	Тур.	Min.	Max.	Тур.	Min.	Max.	
А		0.90	1.10		0.035	0.043	
b		1.95	2.20		0.077	0.087	
С		0.15	0.40		0.006	0.016	
D		3.30	3.95		0.130	0.156	
Е		5.10	5.60		0.201	0.220	
E1		4.05	4.60		0.159	0.181	
L		0.75	1.50		0.030	0.059	
L1	0.40			0.016			
L2	0.60			0.024			

1. Values in inches are converted from mm and rounded to 3 decimal digits.



### Figure 10. SMBFlat footprint in mm (inches)



# **3** Ordering information

Table 6. Ordering mornation					
Ordering code	Marking	Package	Weight	Base qty.	Delivery mode
STPS3H100UFY	3H10Y	SMBFlat	50 mg	5000	Tape and reel

### Table 6. Ordering information

# 4 Revision history

### Table 7. Document revision history

Date	Revision	Changes
07-Nov-2016	1	Initial release.



#### IMPORTANT NOTICE - PLEASE READ CAREFULLY

STMicroelectronics NV and its subsidiaries ("ST") reserve the right to make changes, corrections, enhancements, modifications, and improvements to ST products and/or to this document at any time without notice. Purchasers should obtain the latest relevant information on ST products before placing orders. ST products are sold pursuant to ST's terms and conditions of sale in place at the time of order acknowledgement.

Purchasers are solely responsible for the choice, selection, and use of ST products and ST assumes no liability for application assistance or the design of Purchasers' products.

No license, express or implied, to any intellectual property right is granted by ST herein.

Resale of ST products with provisions different from the information set forth herein shall void any warranty granted by ST for such product.

ST and the ST logo are trademarks of ST. All other product or service names are the property of their respective owners.

Information in this document supersedes and replaces information previously supplied in any prior versions of this document.

© 2016 STMicroelectronics – All rights reserved

DocID028817 Rev 1

