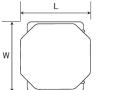
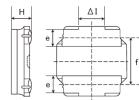
Spec Sheet

SMD Power Inductors (NR series)

NR6020T6R8N





Features

- Item Summary 6.8uH±30%, 1.8A, 6.0x6.0x2.0mm
- Lifecycle Stage
 Mass Production
- Standard packaging quantity (minimum)
 Taping Embossed 2500pcs

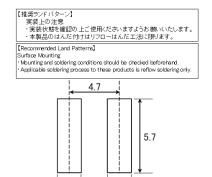
Products characteristics table

Inductance	6.8 uH ± 30 %
Case Size (mm)	6.0x6.0
Rated Current (max)	1.8 A
Saturation Current (max)	2 A
Temperature Rise Current (max)	1.8 A
DC Resistance (max)	102 mΩ
DC Resistance (typ)	85 mΩ
LQ Measuring Frequency	100 kHz
Self Resonant Frequency (min)	30 MHz
Operating Temp. Range	-25 to +120 ℃ (Including-self-generated heat)
Temperature characteristic (Inductance change)	± 20 %
RoHS2 Compliance (10 subst.)	Yes
REACH Compliance (173 subst.)	Yes
Halogen Free	Yes
Soldering	Reflow

■ External Dimensions

Dimension L	6.0 ±0.2 mm
Dimension W	6.0 ±0.2 mm
Dimension H	Max 2.0 mm
Dimension e	1.35 ±0.2 mm
Dimension f	4.0 ±0.2 mm
Dimension ΔI	Typ 2.3 mm

Recommended Land Patterns



2017.05.03

Unit: mm

SMD Power Inductors (NR series)

NR6020T6R8N



Dimension unit: mm unit: inch

Length: 6.0 +/- 0.2 (0.236 +/- 0.008)

Width: 6.0 +/- 0.2 (0.236 +/- 0.008)

Height: 2.0 max. (0.079 max.)

Inductance: 6.8 uH (test freq at 0.1MHz)
DC Resistance: 0.085 / 0.102 ohm (typ/max)

Saturation Current: 2,000 mA (max) Temp. rise Current: 1,800 mA (max)

Saturation current typical: 30% reduction from initial L value.

Temp rise Current typical: Temperature will rise by 40 deg C

