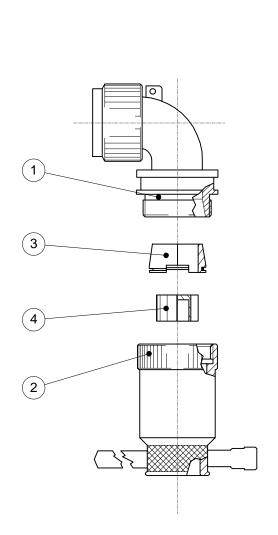
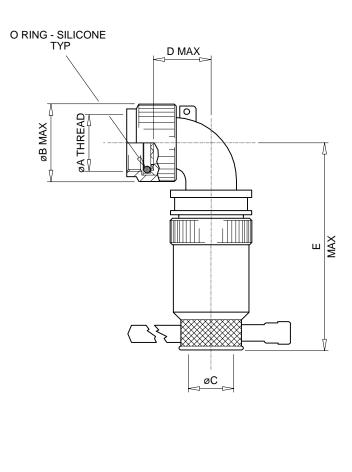
REV: DATE: **1** MAR 16, 2005





KIT DESCRIPTION

ITEM	DESCRIPTION	MATERIAL
1	BODY ASSEMBLY - 90° SWEPT	ALUMINIUM ALLOY
2	CLAMPING NUT ASSEMBLY - BANDSTRAP	ALUMINIUM ALLOY/STAINLESS STEEL
3	CONIC RING	ALUMINIUM ALLOY
4	STAR	ALUMINIUM ALLOY

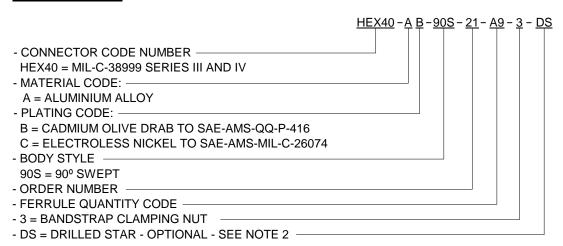
© 2005 Tyco Electronics Corporation. All rights reserved. tyco Raychem **HEXASHIELD SWEPT ADAPTOR** 300 Constitution Drive Menlo Park, CA 94025, USA FOR CODE 40 CONNECTORS Electronics **BANDSTRAP CLAMPING NUT** UNLESS OTHERWISE SPECIFIED DOCUMENT NO. Tyco Electronics reserves the right to amend this drawing at any time. Users should evaluate the suitability of the DIMENSIONS ARE IN MILLIMETERS. INCH DIMENSIONS ARE SHOWN IN HEX40-AY-90S-AYY-3-YY product for their application. **BRACKETS** DRAWN: CAGE CODE: SCALE: NONE MAR 05 06090 D050093 87002/90S-3 1 OF 4

REV:	DATE:
1	MAR 16, 2005

TABLE OF DIMENSIONS

Order Number	Shell	Size	ØA Thread Class 6H	ØB Max	ØC ±0.10	D Max	E Max	Fe	errule Quantity
	Mil.	Com.			[±.004"]			Std.	Optional
09	Α	09	M12 x 1	19.0 [0.75"]	8.00 [0.315"]	15.0 [0.59"]	54.0 [2.13"]	1	-
11	В	11	M15 x 1	22.0 [0.87"]	13.5 [0.531"]	16.0 [0.63"]	56.0 [2.20"]	2	-
13	С	13	M18 x 1	25.5 [1.00"]	15.00 [0.591"]	19.0 [0.75"]	56.0 [2.20"]	3	-
15	D	15	M22 x 1	30.5 [1.20"]	18.00 [0.709"]	19.0 [0.75"]	59.0 [2.32"]	5	-
17	E	17	M25 x 1	33.5 [1.32"]	21.00 [0.827"]	21.0 [0.83"]	61.0 [2.40"]	6	7
19	F	19	M28 x 1	37.0 [1.46"]	24.00 [0.945"]	23.0 [0.91"]	63.0 [2.48"]	7	8
21	G	21	M31 x 1	38.5 [1.52"]	27.00 [1.063"]	23.0 [0.91"]	65.0 [2.56"]	9	11
23	Η	23	M34 x 1	42.0 [1.65"]	30.00 [1.181"]	28.0 [1.10"]	67.0 [2.64"]	10	11, 12 13, 15
25	J	25	M37 x 1	46.5 [1.83"]	33.00 [1.299"]	28.0 [1.10"]	67.0 [2.64"]	12	13, 14, 15, 17, 18

PART NUMBERING




APPLICATION

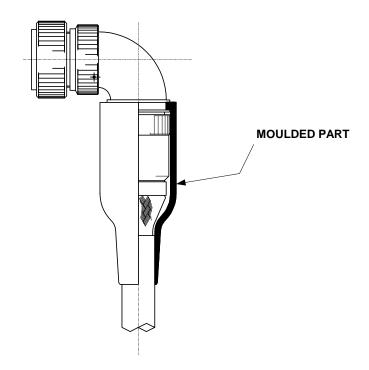
- These adaptors are designed to be mounted on the following connectors:

MIL-C-38999 Series III and IV

- They are qualified to the Raychem specification RB-114, when installed on metallic Mil-Specification circular connectors only.
- They are designed primarily for open wire bundle installation with overbraid, but are also designed to accept Raychem heat shrink moulded parts where strain relief is required see illustration on sheet 3.

tyco Electronics	-	Raychem 300 Constitution Drive Menlo Park, CA 94025, USA		TITLE: HEXASHIELD SWEPT ADAPTOR FOR CODE 40 CONNECTORS BANDSTRAP CLAMPING NUT			
UNLESS OTHERWISE SPECIFIED DIMENSIONS ARE IN MILLIMETERS. INCH DIMENSIONS ARE SHOWN IN BRACKETS		S ARE IN MILLIMETERS. Tyco Electronics reserves the right to amend this drawing at		DOCUMENT NO. HEX40-AY	′-90S-AYY	-3-YY	
DRAWN: IRT	DATE: MAR 05	CAGE CODE: 06090	DCR # D050093	FILE: 87002/90S-3	SCALE: NONE	SHEET: 2 OF 4	





- Use in conjunction with the ferrules HET-A-0XX, which are purchased separately. Refer to HET-A-0XX S.C.D. for relevant selection details.

INSTALLATION

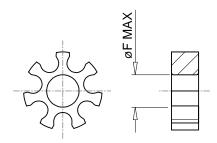
- See Installation Procedure RPIP-696-07.

PACKAGING

- All components are supplied in a plastic bag.

NOTES!

- 1. Item 4 Star is **not** supplied with Hexashield Order Number 09.
- 2. The DS option, illustrated below, is for a Drilled Star that is available on sizes 15 to 25 only. This option is to allow unshielded wires to pass through the assembly.



STAR SIZE	15	17	19	21	23	25
ØF MAX	3.0	6.0	9.0	12.0	15.0	18.0
	[0.12"]	[0.24"]	[0.35"]	[0.47"]	[0.59"]	[0.71"]

© 2005 Tyco Electronics Corporation. All rights reserved.

tyco Electronics		Raychem 300 Constitution Drive Menlo Park, CA 94025, USA		HEXASHIELD SWEPT ADAPTOR FOR CODE 40 CONNECTORS BANDSTRAP CLAMPING NUT			
UNLESS OTHERWISE SPECIFIED DIMENSIONS ARE IN MILLIMETERS. INCH DIMENSIONS ARE SHOWN IN BRACKETS		Tyco Electronics reserves the any time. Users should evalua product for their application.		DOCUMENT NO. HEX40-AY	-90S-AYY	-3-YY	
DRAWN: IRT	DATE: MAR 05	CAGE CODE: 06090	DCR # D050093	FILE: 87002/90S-3	SCALE: NONE	SHEET: 3 OF 4	

REV: DATE: 1 MAR 16, 2005

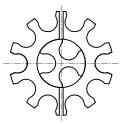
3. Where the ferrule quantities required are standard, the item 4 - Star - is also standard.

If the optional quantity is selected then 2 items 4 will be supplied - one "split" and the other one standard.

See illustration on sheet 4 for a typical assembly and also refer to HEX02 S.C.D's for further information if required.

EXAMPLE: FERRULE QUANTITY CODE -A13

-A13 = -A10 SPLIT STAR + -A3 STANDARD STAR



4. Assembly is to be permanently marked with Code Identity Number and Part Number. (e.g. 06090 HEX40-AB-90S-21-A9-3)

© 2005 Tyco Electronics Corporation. All rights reserved.

TITLE:

tyco Electronics		Raychem 300 Constitution Drive Menlo Park, CA 94025, USA		HEXASHIELD SWEPT ADAPTOR FOR CODE 40 CONNECTORS BANDSTRAP CLAMPING NUT		
UNLESS OTHERWISE SPECIFIED DIMENSIONS ARE IN MILLIMETERS. INCH DIMENSIONS ARE SHOWN IN BRACKETS		Tyco Electronics reserves the any time. Users should evalual product for their application.		DOCUMENT NO. HEX40-AY	-90S-AYY	-3-YY
DRAWN: IRT	DATE: MAR 05	CAGE CODE: 06090	DCR # D050093	FILE: 87002/90S-3	SCALE: NONE	SHEET: 4 OF 4